HIGHLIGHTS OF PRESCRIBING INFORMATION

These highlights do not include all the information needed to use REVLIMID® safely and effectively. See full prescribing information for REVLIMID.

REVLIMID [lenalidomide] capsules, for oral use Initial U.S. Approval: 2005

WARNING: EMBRYO-FETAL TOXICITY, HEMATOLOGIC TOXICITY, and VENOUS and ARTERIAL THROMBOEMBOLISM See full prescribing information for complete boxed warning. **EMBRYO-FETAL TOXICITY**

Lenalidomide, a thalidomide analogue, caused limb abnormalities in a developmental monkey study similar to birth defects caused by thalidomide in humans. If lenalidomide is used during pregnancy, it may cause birth defects or embryo-fetal death.

Pregnancy must be excluded before start of treatment. Prevent pregnancy during treatment by the use of two reliable methods of contraception (5.1).

REVLIMID is available only through a restricted distribution program called the REVLIMID REMS® program (5.2, 17).

HEMATOLOGIC TOXICITY. REVLIMID can cause significant

neutropenia and thrombocytopenia (5.3).

For patients with del 5q myelodysplastic syndromes, monitor complete blood counts weekly for the first 8 weeks and monthly thereafter (5.3).

VENOUS AND ARTERIAL THROMBOEMBOLISM

Significantly increased risk of deep vein thrombosis (DVT) and pulmonary embolism (PE), as well as risk of myocardial infarction and stroke in patients with multiple myeloma receiving REVLIMID with dexamethasone. Anti-thrombotic prophylaxis is recommended (5.4).

RECENT MAJOR CHANGES	
Indication and Usage (1.1)	02/17
Dosage and Administration (2.1, 2.4)	02/17
Warnings and Precautions (5.3, 5.4, 5.6, 5.12)	02/17

----INDICATIONS AND USAGE----REVLIMID is a thalidomide analogue indicated for the treatment of patients with:

- Multiple myeloma (MM), in combination with dexamethasone (1.1).
- MM, as maintenance following autologous hematopoietic stem cell transplantation (auto-HSCT) (1.1).
- Transfusion-dependent anemia due to low- or intermediate-1-risk myelodysplastic syndromes (MDS) associated with a deletion 5q abnormality with or without additional cytogenetic abnormalities (1.2).
- Mantle cell lymphoma (MCL) whose disease has relapsed or progressed after two prior therapies, one of which included bortezomib (1.3).

Limitations of Use:

REVLIMID is not indicated and is not recommended for the treatment of patients with chronic lymphocytic leukemia (CLL) outside of controlled clinical trials (1.4).

---DOSAGE AND ADMINISTRATION-----

- MM combination therapy: 25 mg once daily orally on Days 1-21 of repeated 28-day cycles. Refer to section 14.1 for dexamethasone dosing (2.1, 14.1).
- MM maintenance therapy following auto-HSCT: 10 mg once daily continuously on Days 1-28 of repeated 28-day cycles (2.1).
- MDS: 10 mg once daily (2.2).
- MCL: 25 mg once daily orally on Days 1-21 of repeated 28-day cycles
- Continue or modify dosing based on clinical and laboratory findings (2.1, 2.2, 2.3).
- Renal impairment: Adjust starting dose based on the creatinine clearance value (2.4).

----DOSAGE FORMS AND STRENGTHS-----

Capsules: 2.5 mg, 5 mg, 10 mg, 15 mg, 20 mg, and 25 mg (3).

-----CONTRAINDICATIONS-----

- Pregnancy (Boxed Warning, 4.1, 5.1, 8.1).
- Demonstrated hypersensitivity to lenalidomide (4.2, 5.8).

--WARNINGS AND PRECAUTIONS-----

- Increased mortality: serious and fatal cardiac adverse reactions occurred in patients with CLL treated with REVLIMID (5.5).
- Second Primary Malignancies (SPM): Higher incidences of SPM were observed in controlled trials of patients with MM receiving REVLIMID
- Hepatotoxicity: Hepatic failure including fatalities; monitor liver function. Stop REVLIMID and evaluate if hepatotoxicity is suspected
- Allergic Reactions, including fatalities: Hypersensitivity, angioedema, Stevens-Johnson syndrome, toxic epidermal necrolysis; discontinue REVLIMID if reactions are suspected. Do not resume REVLIMID if these reactions are verified (5.8).
- Tumor lysis syndrome (TLS) including fatalities: Monitor patients at risk of TLS (i.e., those with high tumor burden) and take appropriate precautions (5.9).
- Tumor flare reaction: Serious tumor flare reactions have occurred during investigational use of REVLIMID for chronic lymphocytic leukemia and lymphoma (5.10, 6.3).
- Impaired Stem Cell mobilization: A decrease in the number of CD34+ cells collected after treatment (> 4 cycles) with REVLIMID has been reported. Consider early referral to transplant center (5.11).

-----ADVERSE REACTIONS-----

- MM: Most common adverse reactions (≥20%) include diarrhea, fatigue, anemia, constipation, neutropenia, leukopenia, peripheral edema, insomnia, muscle cramp/spasms, abdominal pain, back pain, nausea, asthenia, pyrexia, upper respiratory tract infection, bronchitis, nasopharyngitis, gastroenteritis, cough, rash, dyspnea, dizziness, decreased appetite, thrombocytopenia, and tremor (6.1).
- MDS: Most common adverse reactions (>15%) include thrombocytopenia, neutropenia, diarrhea, pruritus, rash, fatigue, constipation, nausea, nasopharyngitis, arthralgia, pyrexia, back pain, peripheral edema, cough, dizziness, headache, muscle cramp, dyspnea, pharyngitis, and epistaxis (6.1).
- MCL: Most common adverse reactions (≥15%) include neutropenia, thrombocytopenia, fatigue, diarrhea, anemia, nausea, cough, pyrexia, rash, dyspnea, pruritus, constipation, peripheral edema and leukopenia

To report SUSPECTED ADVERSE REACTIONS contact Celgene Corporation at 1-888-423-5436 or FDA at 1-800-FDA-1088 or www.fda.gov/medwatch.

----DRUG INTERACTIONS-----

- Digoxin: Periodic monitoring of digoxin plasma levels is recommended due to increased C_{max} and \widetilde{AUC} with concomitant REVLIMID therapy
- Patients taking concomitant therapies such as erythropoietin stimulating agents or estrogen containing therapies may have an increased risk of thrombosis (7.2).

----USE IN SPECIFIC POPULATIONS-----

- Lactation: Advise women not to breastfeed. (8.2).
- Renal Impairment: Adjust the starting dose of REVLIMID for patients based on creatinine clearance value (2.4).

See 17 for PATIENT COUNSELING INFORMATION and Medication

Revised: 02/2017

FULL PRESCRIBING INFORMATION: CONTENTS* WARNING: EMBRYO-FETAL TOXICITY, HEMATOLOGIC TOXICITY, and VENOUS and ARTERIAL THROMBOEMBOLISM

1 INDICATIONS AND USAGE

- 1.1 Multiple Myeloma
- 1.2 Myelodysplastic Syndromes
- 1.3 Mantle Cell Lymphoma
- 1.4 Limitations of Use

2 DOSAGE AND ADMINISTRATION

- 2.1 Multiple Myeloma
- 2.2 Myelodysplastic Syndromes
- 2.3 Mantle Cell Lymphoma
- 2.4 Starting Dose for Renal Impairment

3 DOSAGE FORMS AND STRENGTHS

4 CONTRAINDICATIONS

- 4.1 Pregnancy
- 4.2 Allergic Reactions

5 WARNINGS AND PRECAUTIONS

- 5.1 Embryo-Fetal Toxicity
- 5.2 REVLIMID REMS Program
- 5.3 Hematologic Toxicity
- 5.4 Venous and Arterial Thromboembolism
- 5.5 Increased Mortality in Patients with CLL
- 5.6 Second Primary Malignancies
- 5.7 Hepatotoxicity
- 5.8 Allergic Reactions
- 5.9 Tumor Lysis Syndrome
- 5.10 Tumor Flare Reaction
- 5.11 Impaired Stem Cell Mobilization
- 5.12 Thyroid Disorders

6 ADVERSE REACTIONS

- 6.1 Clinical Trials Experience
- 6.2 Postmarketing Experience

7 DRUG INTERACTIONS

- 7.1 Digoxin
- 7.2 Concomitant Therapies That May Increase the Risk of Thrombosis

7.3 Warfarin

USE IN SPECIFIC POPULATIONS

- 8.1 Pregnancy
- 8.2 Lactation
- 8.3 Females and Males of Reproductive Potential
- 8.4 Pediatric Use
- 8.5 Geriatric Use
- 8.6 Renal Impairment

10 OVERDOSAGE

11 DESCRIPTION

12 CLINICAL PHARMACOLOGY

- 12.1 Mechanism of Action
- 12.2 Pharmacodynamics
- 12.3 Pharmacokinetics

13 NONCLINICAL TOXICOLOGY

13.1 Carcinogenesis, Mutagenesis, Impairment of Fertility

14 CLINICAL STUDIES

- 14.1 Multiple Myeloma
- 14.2 Myelodysplastic Syndromes (MDS) with a Deletion 5q Cytogenetic Abnormality
- 14.3 Mantle Cell Lymphoma
- 15 REFERENCES

16 HOW SUPPLIED/STORAGE AND HANDLING

- 16.1 How Supplied
- 16.2 Storage
- 16.3 Handling and Disposal

17 PATIENT COUNSELING INFORMATION

^{*}Sections or subsections omitted from the full prescribing information are not listed.

WARNING: EMBRYO-FETAL TOXICITY, HEMATOLOGIC TOXICITY, and VENOUS and ARTERIAL THROMBOEMBOLISM

Embryo-Fetal Toxicity

Do not use REVLIMID during pregnancy. Lenalidomide, a thalidomide analogue, caused limb abnormalities in a developmental monkey study. Thalidomide is a known human teratogen that causes severe life-threatening human birth defects. If lenalidomide is used during pregnancy, it may cause birth defects or embryo-fetal death. In females of reproductive potential, obtain 2 negative pregnancy tests before starting REVLIMID® treatment. Females of reproductive potential must use 2 forms of contraception or continuously abstain from heterosexual sex during and for 4 weeks after REVLIMID treatment [see Warnings and Precautions (5.1), and Medication Guide (17)]. To avoid embryo-fetal exposure to lenalidomide, REVLIMID is only available through a restricted distribution program, the REVLIMID REMS® program (5.2).

Information about the REVLIMID REMS program is available at www.celgeneriskmanagement.com or by calling the manufacturer's toll-free number 1-888-423-5436.

Hematologic Toxicity (Neutropenia and Thrombocytopenia)

REVLIMID can cause significant neutropenia and thrombocytopenia. Eighty percent of patients with del 5q myelodysplastic syndromes had to have a dose delay/reduction during the major study. Thirty-four percent of patients had to have a second dose delay/reduction. Grade 3 or 4 hematologic toxicity was seen in 80% of patients enrolled in the study. Patients on therapy for del 5q myelodysplastic syndromes should have their complete blood counts monitored weekly for the first 8 weeks of therapy and at least monthly thereafter. Patients may require dose interruption and/or reduction. Patients may require use of blood product support and/or growth factors [see Dosage and Administration (2.2)].

Venous and Arterial Thromboembolism

REVLIMID has demonstrated a significantly increased risk of deep vein thrombosis (DVT) and pulmonary embolism (PE), as well as risk of myocardial infarction and stroke in patients with multiple myeloma who were treated with REVLIMID and dexamethasone therapy. Monitor for and advise patients about signs and symptoms of thromboembolism. Advise patients to seek immediate medical care if they develop symptoms such as shortness of breath, chest pain, or arm or leg swelling. Thromboprophylaxis is recommended and the choice of regimen should be based on an assessment of the patient's underlying risks [see Warnings and Precautions (5.4)].

1 INDICATIONS AND USAGE

1.1 Multiple Myeloma

REVLIMID in combination with dexamethasone is indicated for the treatment of patients with multiple myeloma (MM).

REVLIMID is indicated as maintenance therapy in patients with MM following autologous hematopoietic stem cell transplantation (auto-HSCT).

1.2 Myelodysplastic Syndromes

REVLIMID is indicated for the treatment of patients with transfusion-dependent anemia due to low- or intermediate-1-risk myelodysplastic syndromes (MDS) associated with a deletion 5q cytogenetic abnormality with or without additional cytogenetic abnormalities.

1.3 Mantle Cell Lymphoma

REVLIMID is indicated for the treatment of patients with mantle cell lymphoma (MCL) whose disease has relapsed or progressed after two prior therapies, one of which included bortezomib.

1.4 Limitations of Use

REVLIMID is not indicated and is not recommended for the treatment of patients with CLL outside of controlled clinical trials [see Warnings and Precautions (5.5)].

2 DOSAGE AND ADMINISTRATION

REVLIMID should be taken orally at about the same time each day, either with or without food. REVLIMID capsules should be swallowed whole with water. The capsules should not be opened, broken, or chewed.

2.1 Multiple Myeloma

REVLIMID Combination Therapy

The recommended starting dose of REVLIMID is 25 mg orally once daily on Days 1-21 of repeated 28-day cycles in combination with dexamethasone. Refer to Section 14.1 for specific dexamethasone dosing. For patients > 75 years old, the starting dose of dexamethasone may be reduced [see Clinical Studies (14.1)]. Treatment should be continued until disease progression or unacceptable toxicity.

In patients who are not eligible for auto-HSCT, treatment should continue until disease progression or unacceptable toxicity. For patients who are auto-HSCT-eligible, hematopoietic stem cell mobilization should occur within 4 cycles of a REVLIMID-containing therapy [see Warnings and Precautions (5.11)].

Dose Adjustments for Hematologic Toxicities During MM Treatment

Dose modification guidelines, as summarized in Table 1 below, are recommended to manage Grade 3 or 4 neutropenia or thrombocytopenia or other Grade 3 or 4 toxicity judged to be related to REVLIMID.

Table 1: Dose Adjustments for Hematologic Toxicities for MM

Platelet counts

Thrombocytopenia in MM

When Platelets	Recommended Course Days 1-21 of repeated 28-day cycle
Fall to <30,000/mcL	Interrupt REVLIMID treatment, follow CBC weekly
Return to ≥30,000/mcL	Resume REVLIMID at next lower dose. Do not dose
	below 2.5 mg daily
For each subsequent drop <30,000/mcL	Interrupt REVLIMID treatment
Return to ≥30,000/mcL	Resume REVLIMID at next lower dose. Do not dose
	below 2.5 mg daily

Absolute Neutrophil counts (ANC)

Neutropenia in MM

When Neutrophils	Recommended Course
	Days 1-21 of repeated 28-day cycle
Fall to <1000/mcL	Interrupt REVLIMID treatment, follow CBC weekly
Return to ≥1,000/mcL and neutropenia is the only toxicity	Resume REVLIMID at 25 mg daily or initial starting
	dose
Return to ≥1,000/mcL and if other toxicity	Resume REVLIMID at next lower dose. Do not dose
·	below 2.5 mg daily
For each subsequent drop <1,000/mcL	Interrupt REVLIMID treatment
Return to ≥1,000/mcL	Resume REVLIMID at next lower dose. Do not dose
	below 2.5 mg daily

REVLIMID Maintenance Therapy Following Auto-HSCT

Following auto-HSCT, initiate REVLIMID maintenance therapy after adequate hematologic recovery (ANC \geq 1000/mcL and/or platelet counts \geq 75,000/mcL). The recommended starting dose of REVLIMID is 10 mg once daily continuously (Days 1-28 of repeated 28-day cycles) until disease progression or unacceptable toxicity. After 3 cycles of maintenance therapy, the dose can be increased to 15 mg once daily if tolerated.

Dose Adjustments for Hematologic Toxicities During MM Treatment

Dose modification guidelines, as summarized in Table 2 below, are recommended to manage Grade 3 or 4 neutropenia or thrombocytopenia or other Grade 3 or 4 toxicity judged to be related to REVLIMID.

Table 2: Dose Adjustments for Hematologic Toxicities for MM

Platelet counts

Thrombocytopenia in MM

When Platelets	Recommended Course
Fall to <30,000/mcL	Interrupt REVLIMID treatment, follow CBC weekly
Return to $\geq 30,000/\text{mcL}$	Resume REVLIMID at next lower dose, continuously
	for Days 1-28 of repeated 28-day cycle
If at the 5 mg daily dose,	Interrupt REVLIMID treatment. Do not dose below 5
For a subsequent drop <30,000/mcL	mg daily for Day 1 to 21 of 28 day cycle
Return to ≥30,000/mcL	Resume REVLIMID at 5 mg daily for Days 1 to 21 of 28-day cycle. Do not dose below 5 mg daily for Day 1 to 21 of 28 day cycle

Absolute Neutrophil counts (ANC)

Neutropenia in MM

When Neutrophils	Recommended Course
Fall to <500/mcL	Interrupt REVLIMID treatment, follow CBC weekly
Return to ≥500/mcL	Resume REVLIMID at next lower dose,
	continuously for Days 1-28 of repeated 28-day cycle
If at 5 mg daily dose,	Interrupt REVLIMID treatment. Do not dose below 5
For a subsequent drop <500/mcL	mg daily for Days 1 to 21 of 28-day cycle
Return to >500/mcL	Resume REVLIMID at 5 mg daily for Days 1 to 21 of 28-day cycle. Do not dose below 5 mg daily for Days 1 to 21 of 28-day cycle

Other Toxicities in MM

For other Grade 3/4 toxicities judged to be related to REVLIMID, hold treatment and restart at the physician's discretion at next lower dose level when toxicity has resolved to \leq Grade 2.

Starting Dose Adjustment for Renal Impairment in MM

[see Dosage and Administration (2.4)].

2.2 Myelodysplastic Syndromes

The recommended starting dose of REVLIMID is 10 mg daily. Treatment is continued or modified based upon clinical and laboratory findings.

Dose Adjustments for Hematologic Toxicities During MDS Treatment

Patients who are dosed initially at 10 mg and who experience thrombocytopenia should have their dosage adjusted as follows:

Platelet counts

If thrombocytopenia develops WITHIN 4 weeks of starting treatment at 10 mg daily in MDS

If baseline ≥100,000/mcL	
When Platelets	Recommended Course
Fall to <50,000/mcL	Interrupt REVLIMID treatment
Return to ≥50,000/mcL	Resume REVLIMID at 5 mg daily
If baseline <100,000/mcL	
When Platelets	Recommended Course
Fall to 50% of the baseline value	Interrupt REVLIMID treatment
If baseline ≥60,000/mcL and	Resume REVLIMID at 5 mg daily
returns to \geq 50,000/mcL	
If baseline <60,000/mcL and	Resume REVLIMID at 5 mg daily
returns to $\geq 30,000/\text{mcL}$	

If thrombocytopenia develops AFTER 4 weeks of starting treatment at 10 mg daily in MDS

When Platelets	Recommended Course
<30,000/mcL or <50,000/mcL	Interrupt REVLIMID treatment
with platelet transfusions	
Return to ≥30,000/mcL	Resume REVLIMID at 5 mg daily
(without hemostatic failure)	

Patients who experience thrombocytopenia at 5 mg daily should have their dosage adjusted as follows:

If thrombocytopenia develops during treatment at 5 mg daily in MDS

When Platelets	Recommended Course
<30,000/mcL or <50,000/mcL	Interrupt REVLIMID treatment
with platelet transfusions	
Return to ≥30,000/mcL	Resume REVLIMID at 2.5 mg daily
(without hemostatic failure)	

Patients who are dosed initially at 10 mg and experience neutropenia should have their dosage adjusted as follows:

Absolute Neutrophil counts (ANC)

If neutropenia develops WITHIN 4 weeks of starting treatment at 10 mg daily in MDS

If baseline ANC ≥1,000/mcL	
When Neutrophils	Recommended Course
Fall to <750/mcL	Interrupt REVLIMID treatment
Return to ≥1,000/mcL	Resume REVLIMID at 5 mg daily
If baseline ANC <1,000/mcL	
When Neutrophils	Recommended Course
Fall to <500/mcL	Interrupt REVLIMID treatment
Return to ≥500/mcL	Resume REVLIMID at 5 mg daily

If neutropenia develops AFTER 4 weeks of starting treatment at 10 mg daily in MDS

When Neutrophils	Recommended Course
<500/mcL for ≥7 days or <500/mcL	Interrupt REVLIMID treatment
associated with fever (≥38.5°C)	
Return to ≥500/mcL	Resume REVLIMID at 5 mg daily

Patients who experience neutropenia at 5 mg daily should have their dosage adjusted as follows:

If neutropenia develops during treatment at 5 mg daily in MDS

When Neutrophils	Recommended Course
<500/mcL for ≥7 days or <500/mcL	Interrupt REVLIMID treatment
associated with fever (≥38.5°C)	
Return to ≥500/mcL	Resume REVLIMID at 2.5 mg daily

Other Grade 3 / 4 Toxicities in MDS

For other Grade 3/4 toxicities judged to be related to REVLIMID, hold treatment and restart at the physician's discretion at next lower dose level when toxicity has resolved to \leq Grade 2.

Starting Dose Adjustment for Renal Impairment in MDS

[see Dosage and Administration (2.4)].

2.3 Mantle Cell Lymphoma

The recommended starting dose of REVLIMID is 25 mg/day orally on Days 1-21 of repeated 28-day cycles for relapsed or refractory mantle cell lymphoma. Treatment should be continued until disease progression or unacceptable toxicity.

Treatment is continued, modified or discontinued based upon clinical and laboratory findings.

Dose Adjustments for Hematologic Toxicities During MCL Treatment

Dose modification guidelines as summarized below are recommended to manage Grade 3 or 4 neutropenia or thrombocytopenia or other Grade 3 or 4 toxicities considered to be related to REVLIMID.

Platelet counts

Thrombocytopenia during treatment in MCL

When Platelets	Recommended Course
Fall to <50,000/mcL	Interrupt REVLIMID treatment and follow CBC weekly
Return to ≥50,000/mcL	Resume REVLIMID at 5 mg less than the previous dose. Do not dose below 5 mg daily

Absolute Neutrophil counts (ANC)

Neutropenia during treatment in MCL

When Neutrophils	Recommended Course
Fall to <1000/mcL for at least 7 days	Interrupt REVLIMID treatment and follow CBC weekly
OR	
Falls to < 1,000/mcL with an associated temperature ≥ 38.5°C	
OR	
Falls to < 500 /mcL	
D / 1 >1.000/ I	D DEMINOR (5 1 d d : 1 D
Return to ≥1,000/mcL	Resume REVLIMID at 5 mg less than the previous dose. Do
	not dose below 5 mg daily

Other Grade 3 / 4 Toxicities in MCL

For other Grade 3/4 toxicities judged to be related to REVLIMID, hold treatment and restart at the physician's discretion at next lower dose level when toxicity has resolved to \leq Grade 2.

Starting Dose Adjustment for Renal Impairment in MCL

[see Dosage and Administration (2.4)].

2.4 Starting Dose for Renal Impairment

The recommendations for starting doses for patients with renal impairment are shown in the following table [see Clinical Pharmacology (12.3)].

Table 3: Starting Dose Adjustments for Patients with Renal Impairment

Renal Function (Cockcroft-Gault)	Dose in REVLIMID Combination Therapy for MM and for MCL	Dose in REVLIMID Maintenance Therapy Following Auto-HSCT for MM and for MDS
CLcr 30 to 60 mL/min	10 mg once daily	5 mg once daily
CLcr < 30 mL/min (not requiring dialysis)	15 mg every other day	2.5 mg once daily
		2.5 mg once daily. On dialysis days, administer the dose following dialysis.

REVLIMID Combination Therapy for MM: For CLcr of 30 to 60 mL/min, consider escalating the dose to 15 mg after 2 cycles if the patient tolerates the 10 mg dose of lenalidomide without dose-limiting toxicity.

REVLIMID Maintenance Therapy Following Auto-HSCT for MM and for MCL and MDS: Base subsequent REVLIMID dose increase or decrease on individual patient treatment tolerance [see Dosage and Administration (2.1-2.3)].

3 DOSAGE FORMS AND STRENGTHS

 $REVLIMID\ 2.5\ mg,\ 5\ mg,\ 10\ mg,\ 15\ mg,\ 20\ mg\ and\ 25\ mg\ capsules\ will\ be\ supplied\ through\ the\ REVLIMID\ REMS\ program.$

REVLIMID is available in the following capsule strengths:

2.5 mg. White and blue-green opaque hard capsules imprinted "REV" on one half and "2.5 mg" on the other half in black ink

5 mg. White opaque capsules imprinted "REV" on one half and "5 mg" on the other half in black ink

10 mg: Blue/green and pale yellow opaque capsules imprinted "REV" on one half and "10 mg" on the other half in black ink 15 mg: Powder blue and white opaque capsules imprinted "REV" on one half and "15 mg" on the other half in black ink

20 mg: Powder blue and blue-green opaque hard capsules imprinted "REV" on one half and "20 mg" on the other half in black ink

25 mg. White opaque capsules imprinted "REV" on one half and "25 mg" on the other half in black ink

4 CONTRAINDICATIONS

4.1 Pregnancy

REVLIMID can cause fetal harm when administered to a pregnant female. Limb abnormalities were seen in the offspring of monkeys that were dosed with lenalidomide during organogenesis. This effect was seen at all doses tested. Due to the results of this developmental monkey study, and lenalidomide's structural similarities to thalidomide, a known human teratogen, lenalidomide is contraindicated in females who are pregnant [see Boxed Warning]. If this drug is used during pregnancy or if the patient becomes pregnant while taking this drug, the patient should be apprised of the potential risk to a fetus [see Warnings and Precautions (5.1, 5.2), Use in Special Populations (8.1), (8.3)].

4.2 Allergic Reactions

REVLIMID is contraindicated in patients who have demonstrated hypersensitivity (e.g., angioedema, Stevens-Johnson syndrome, toxic epidermal necrolysis) to lenalidomide [see Warnings and Precautions (5.8)].

5 WARNINGS AND PRECAUTIONS

5.1 Embryo-Fetal Toxicity

REVLIMID is a thalidomide analogue and is contraindicated for use during pregnancy. Thalidomide is a known human teratogen that causes life-threatening human birth defects or embryo-fetal death [see Use in Specific Populations (8.1)]. An embryo-fetal development study in monkeys indicates that lenalidomide produced malformations in the offspring of female monkeys who received the drug during pregnancy, similar to birth defects observed in humans following exposure to thalidomide during pregnancy.

REVLIMID is only available through the REVLIMID REMS program [see Warnings and Precautions (5.2)].

Females of Reproductive Potential

Females of reproductive potential must avoid pregnancy for at least 4 weeks before beginning REVLIMID therapy, during therapy, during dose interruptions and for at least 4 weeks after completing therapy.

Females must commit either to abstain continuously from heterosexual sexual intercourse or to use two methods of reliable birth control, beginning 4 weeks prior to initiating treatment with REVLIMID, during therapy, during dose interruptions and continuing for 4 weeks following discontinuation of REVLIMID therapy.

Two negative pregnancy tests must be obtained prior to initiating therapy. The first test should be performed within 10-14 days and the second test within 24 hours prior to prescribing REVLIMID therapy and then weekly during the first month, then monthly thereafter in females with regular menstrual cycles or every 2 weeks in females with irregular menstrual cycles [see Use in Specific Populations (8.3)].

Males

Lenalidomide is present in the semen of patients receiving the drug. Therefore, males must always use a latex or synthetic condom during any sexual contact with females of reproductive potential while taking REVLIMID and for up to 4 weeks after discontinuing REVLIMID, even if they have undergone a successful vasectomy. Male patients taking REVLIMID must not donate sperm [see Use in Specific Populations (8.3)].

Blood Donation

Patients must not donate blood during treatment with REVLIMID and for 4 weeks following discontinuation of the drug because the blood might be given to a pregnant female patient whose fetus must not be exposed to REVLIMID.

5.2 REVLIMID REMS Program

Because of the embryo-fetal risk [see Warnings and Precautions (5.1)], REVLIMID is available only through a restricted program under a Risk Evaluation and Mitigation Strategy (REMS), the **REVLIMID REMS** program.

Required components of the **REVLIMID REMS** program include the following:

- Prescribers must be certified with the **REVLIMID REMS** program by enrolling and complying with the REMS requirements.
- Patients must sign a Patient-Physician agreement form and comply with the REMS requirements. In particular, female patients of reproductive potential who are not pregnant must comply with the pregnancy testing and contraception requirements [see Use in Specific Populations (8.3)] and males must comply with contraception requirements [see Use in Specific Populations (8.3)].
- Pharmacies must be certified with the REVLIMID REMS program, must only dispense to patients who are authorized to receive REVLIMID and comply with REMS requirements.

Further information about the REVLIMID REMS program is available at www.celgeneriskmanagement.com or by telephone at 1-888-423-5436.

5.3 Hematologic Toxicity

REVLIMID can cause significant neutropenia and thrombocytopenia. Monitor patients with neutropenia for signs of infection. Advise patients to observe for bleeding or bruising, especially with use of concomitant medication that may increase risk of bleeding. Patients taking REVLIMID should have their complete blood counts assessed periodically as described below [see Dosage and Administration (2.1, 2.2, 2.3)].

Patients taking REVLIMID in combination with dexamethasone or as REVLIMID maintenance therapy for MM should have their complete blood counts (CBC) assessed every 7 days (weekly) for the first 2 cycles, on Days 1 and 15 of Cycle 3, and every 28 days (4 weeks) thereafter. A dose interruption and/or dose reduction may be required [see Dosage and Administration (2.1)]. In the MM maintenance therapy trials, Grade 3 or 4 neutropenia was reported in up to 59% of REVLIMID-treated patients and Grade 3 or 4 thrombocytopenia in up to 38% of REVLIMID-treated patients [see Adverse Reactions (6.1)].

Patients taking REVLIMID for MDS should have their complete blood counts monitored weekly for the first 8 weeks and at least monthly thereafter. Grade 3 or 4 hematologic toxicity was seen in 80% of patients enrolled in the MDS study. In the 48% of patients who developed Grade 3 or 4 neutropenia, the median time to onset was 42 days (range, 14-411 days), and the median time to documented recovery was 17 days (range, 2-170 days). In the 54% of patients who developed Grade 3 or 4 thrombocytopenia, the median time to onset was 28 days (range, 8-290 days), and the median time to documented recovery was 22 days (range, 5-224 days) [see Boxed Warning and Dosage and Administration (2.2)].

Patients taking REVLIMID for MCL should have their complete blood counts monitored weekly for the first cycle (28 days), every 2 weeks during cycles 2-4, and then monthly thereafter. Patients may require dose interruption and/or dose reduction. In the MCL trial, Grade 3 or 4 neutropenia was reported in 43% of the patients. Grade 3 or 4 thrombocytopenia was reported in 28% of the patients.

5.4 Venous and Arterial Thromboembolism

Venous thromboembolic events (VTE [DVT and PE]) and arterial thromboembolic events (ATE, myocardial infarction and stroke) are increased in patients treated with REVLIMID.

A significantly increased risk of DVT (7.4%) and of PE (3.7%) occurred in patients with MM after at least one prior therapy who were treated with REVLIMID and dexamethasone therapy compared to patients treated in the placebo and dexamethasone group (3.1% and 0.9%) in clinical trials with varying use of anticoagulant therapies. In the newly diagnosed multiple myeloma (NDMM) study in which nearly all patients received antithrombotic prophylaxis, DVT was reported as a serious adverse reaction (3.6%, 2.0%, and 1.7%) in the Rd Continuous, Rd18, and MPT Arms, respectively. The frequency of serious adverse reactions of PE was similar between the Rd Continuous, Rd18, and MPT Arms (3.8%, 2.8%, and 3.7%, respectively) [see Boxed Warning and Adverse Reactions (6.1)].

Myocardial infarction (1.7%) and stroke (CVA) (2.3%) are increased in patients with MM after at least one prior therapy who were treated with REVLIMID and dexamethasone therapy compared to patients treated with placebo and dexamethasone (0.6%, and 0.9%) in clinical trials. In the NDMM study, myocardial infarction (including acute) was reported as a serious adverse reaction (2.3%, 0.6%, and 1.1%) in the Rd Continuous, Rd18, and MPT Arms, respectively. The frequency of serious adverse reactions of CVA was similar between the Rd Continuous, Rd18, and MPT Arms (0.8%, 0.6%, and 0.6%, respectively) [see Adverse Reactions (6.1)].

Patients with known risk factors, including prior thrombosis, may be at greater risk and actions should be taken to try to minimize all modifiable factors (e.g. hyperlipidemia, hypertension, smoking).

In controlled clinical trials that did not use concomitant thromboprophylaxis, 21.5% overall thrombotic events (Standardized MedDRA Query Embolic and Thrombotic events) occurred in patients with refractory and relapsed MM who were treated with REVLIMID and dexamethasone compared to 8.3% thrombosis in patients treated with placebo and dexamethasone. The median time to first thrombosis event was 2.8 months. In the NDMM study in which nearly all patients received antithrombotic prophylaxis, the overall frequency of thrombotic events was 17.4% in patients in the combined Rd Continuous and Rd18 Arms, and was 11.6% in the MPT Arm. The median time to first thrombosis event was 4.3 months in the combined Rd Continuous and Rd18 Arms.

Thromboprophylaxis is recommended. The regimen of thromboprophylaxis should be based on an assessment of the patient's underlying risks. Instruct patients to report immediately any signs and symptoms suggestive of thrombotic events. ESAs and estrogens may further increase the risk of thrombosis and their use should be based on a benefit-risk decision in patients receiving REVLIMID [see Drug Interactions (7.2)].

5.5 Increased Mortality in Patients with CLL

In a prospective randomized (1:1) clinical trial in the first line treatment of patients with chronic lymphocytic leukemia, single agent REVLIMID therapy increased the risk of death as compared to single agent chlorambucil. In an interim analysis, there were 34 deaths among 210 patients on the REVLIMID treatment arm compared to 18 deaths among 211 patients in the chlorambucil treatment arm, and hazard ratio for overall survival was 1.92 [95% CI: 1.08 – 3.41], consistent with a 92% increase in the risk of death. The trial was halted for safety in July 2013.

Serious adverse cardiovascular reactions, including atrial fibrillation, myocardial infarction, and cardiac failure occurred more frequently in the REVLIMID treatment arm. REVLIMID is not indicated and not recommended for use in CLL outside of controlled clinical trials.

5.6 Second Primary Malignancies

In clinical trials in patients with MM receiving REVLIMID, an increase of hematologic plus solid tumor second primary malignancies (SPM) notably AML and MDS have been observed. An increase in hematologic SPM including AML and MDS occurred in 5.3% of patients with NDMM receiving REVLIMID in combination with oral melphalan compared with 1.3% of patients receiving melphalan without REVLIMID. The frequency of AML and MDS cases in patients with NDMM treated with REVLIMID in combination with dexamethasone without melphalan was 0.4%.

In patients receiving REVLIMID maintenance therapy following high dose intravenous melphalan and auto-HSCT, hematologic SPM occurred in 7.5% of patients compared to 3.3% in patients receiving placebo. The incidence of hematologic plus solid tumor (excluding squamous cell carcinoma and basal cell carcinoma) SPM was 14.9%, compared to 8.8% in patients receiving placebo with a median follow-up of 91.5 months. Non-melanoma skin cancer SPM, including squamous cell carcinoma and basal cell carcinoma, occurred in 3.9% of patients receiving REVLIMID maintenance, compared to 2.6% in the placebo arm.

In patients with relapsed or refractory MM treated with REVLIMID/dexamethasone, the incidence of hematologic plus solid tumor (excluding squamous cell carcinoma and basal cell carcinoma) SPM was 2.3% versus 0.6% in the dexamethasone alone arm. Non-melanoma skin cancer SPM, including squamous cell carcinoma and basal cell carcinoma, occurred in 3.1% of patients receiving REVLIMID/dexamethasone, compared to 0.6% in the dexamethasone alone arm.

Patients who received REVLIMID-containing therapy until disease progression did not show a higher incidence of invasive SPM than patients treated in the fixed duration REVLIMID-containing arms. Monitor patients for the development of second primary malignancies. Take into account both the potential benefit of REVLIMID and the risk of second primary malignancies when considering treatment with REVLIMID.

5.7 Hepatotoxicity

Hepatic failure, including fatal cases, has occurred in patients treated with lenalidomide in combination with dexamethasone. In clinical trials, 15% of patients experienced hepatotoxicity (with hepatocellular, cholestatic and mixed characteristics); 2% of patients with MM and 1% of patients with myelodysplasia had serious hepatotoxicity events. The mechanism of drug-induced hepatotoxicity is unknown. Pre-existing viral liver disease, elevated baseline liver enzymes, and concomitant medications may be risk factors. Monitor liver enzymes periodically. Stop REVLIMID upon elevation of liver enzymes. After return to baseline values, treatment at a lower dose may be considered.

5.8 Allergic Reactions

Angioedema and serious dermatologic reactions including Stevens-Johnson syndrome (SJS) and toxic epidermal necrolysis (TEN) have been reported. These events can be fatal. Patients with a prior history of Grade 4 rash associated with thalidomide treatment should not receive REVLIMID. REVLIMID interruption or discontinuation should be considered for Grade 2-3 skin rash. REVLIMID must be discontinued for angioedema, Grade 4 rash, exfoliative or bullous rash, or if SJS or TEN is suspected and should not be resumed following discontinuation for these reactions.

REVLIMID capsules contain lactose. Risk-benefit of REVLIMID treatment should be evaluated in patients with lactose intolerance.

5.9 Tumor Lysis Syndrome

Fatal instances of tumor lysis syndrome have been reported during treatment with lenalidomide. The patients at risk of tumor lysis syndrome are those with high tumor burden prior to treatment. These patients should be monitored closely and appropriate precautions taken.

5.10 Tumor Flare Reaction

Tumor flare reaction has occurred during investigational use of lenalidomide for CLL and lymphoma, and is characterized by tender lymph node swelling, low grade fever, pain and rash. REVLIMID is not indicated and not recommended for use in CLL outside of controlled clinical trials.

Monitoring and evaluation for tumor flare reaction (TFR) is recommended in patients with MCL. Tumor flare reaction may mimic progression of disease (PD). In the MCL trial, 13/134 (10%) of subjects experienced TFR; all reports were Grade 1 or 2 in severity. All of the events occurred in cycle 1 and one patient developed TFR again in cycle 11. Lenalidomide may be continued in patients with Grade 1 and 2 TFR without interruption or modification, at the physician's discretion. Patients with Grade 1 and 2 TFR may also be treated with corticosteroids, non-steroidal anti-inflammatory drugs (NSAIDs) and/or narcotic analgesics for management of TFR symptoms. In patients with Grade 3 or 4 TFR, it is recommended to withhold treatment with lenalidomide until TFR resolves to \leq Grade 1. Patients with Grade 3 or 4 TFR may be treated for management of symptoms per the guidance for treatment of Grade 1 and 2 TFR.

5.11 Impaired Stem Cell Mobilization

A decrease in the number of CD34+ cells collected after treatment (> 4 cycles) with REVLIMID has been reported. In patients who are auto-HSCT candidates, referral to a transplant center should occur early in treatment to optimize the timing of the stem cell collection. In patients who received more than 4 cycles of a REVLIMID-containing treatment or for whom inadequate numbers of CD 34+ cells have been collected with G-CSF alone, G-CSF with cyclophosphamide or the combination of G-CSF with a CXCR4 inhibitor may be considered.

5.12 Thyroid Disorders

Both hypothyroidism and hyperthyroidism have been reported [see Adverse Reactions (6.2)]. Measure thyroid function before start of REVLIMID treatment and during therapy.

6 ADVERSE REACTIONS

The following adverse reactions are described in detail in other sections of the prescribing information:

- o Embryo-Fetal Toxicity [see Boxed Warnings, Warnings and Precautions (5.1, 5.2)]
- o Hematologic Toxicity [see Boxed Warnings, Warnings and Precautions (5.3)]
- Venous and Arterial Thromboembolism [see Boxed Warnings, Warnings and Precautions (5.4)]
- o Increased Mortality in Patients with CLL [see Warnings and Precautions (5.5)]
- o Second Primary Malignancies [see Warnings and Precautions (5.6)]
- o Hepatotoxicity [see Warnings and Precautions (5.7)]
- o Allergic Reactions [see Warnings and Precautions (5.8)]
- o Tumor Lysis Syndrome [see Warnings and Precautions (5.9)]
- o Tumor Flare Reactions [see Warnings and Precautions (5.10)]
- o Impaired Stem Cell Mobilization [see Warnings and Precautions (5.11)]
- o Thyroid Disorders [see Warnings and Precautions (5.12)]

6.1 Clinical Trials Experience

Because clinical trials are conducted under widely varying conditions, adverse reaction rates observed in the clinical trials of a drug cannot be directly compared to rates in the clinical trials of another drug and may not reflect the rates observed in practice.

Newly Diagnosed MM – REVLIMID Combination Therapy:

Data were evaluated from 1613 patients in a large phase 3 study who received at least one dose of REVLIMID with low dose dexamethasone (Rd) given for 2 different durations of time (i.e., until progressive disease [Arm Rd Continuous; N=532] or for up to eighteen 28-day cycles [72 weeks, Arm Rd18; N=540] or who received melphalan, prednisone and thalidomide (Arm MPT; N=541) for a maximum of twelve 42-day cycles (72 weeks). The median treatment duration in the Rd Continuous arm was 80.2 weeks (range 0.7 to 246.7) or 18.4 months (range 0.16 to 56.7).

In general, the most frequently reported adverse reactions were comparable in Arm Rd Continuous and Arm Rd18, and included diarrhea, anemia, constipation, peripheral edema, neutropenia, fatigue, back pain, nausea, asthenia, and insomnia. The most frequently reported Grade 3 or 4 reactions included neutropenia, anemia, thrombocytopenia, pneumonia, asthenia, fatigue, back pain, hypokalemia, rash, cataract, lymphopenia, dyspnea, DVT, hyperglycemia, and leukopenia. The highest frequency of infections occurred in Arm Rd Continuous (75%) compared to Arm MPT (56%). There were more grade 3 and 4 and serious adverse reactions of infection in Arm Rd Continuous than either Arm MPT or Rd18.

In the Rd Continuous arm, the most common adverse reactions leading to dose interruption of REVLIMID were infection events (28.8%); overall, the median time to the first dose interruption of REVLIMID was 7 weeks. The most common adverse reactions leading to dose reduction of REVLIMID in the Rd Continuous arm were

hematologic events (10.7%); overall, the median time to the first dose reduction of REVLIMID was 16 weeks. In the Rd Continuous arm, the most common adverse reactions leading to discontinuation of REVLIMID were infection events (3.4%).

In both Rd arms, the frequencies of onset of adverse reactions were generally highest in the first 6 months of treatment and then the frequencies decreased over time or remained stable throughout treatment, except for cataracts. The frequency of onset of cataracts increased over time with 0.7% during the first 6 months and up to 9.6% by the 2nd year of treatment with Rd Continuous.

Table 4 summarizes the adverse reactions reported for the Rd Continuous, Rd18, and MPT treatment arms.

Table 4: All Adverse Reactions in ≥5.0% and Grade 3/4 Adverse Reactions in ≥ 1.0% of Patients in the Rd Continuous or Rd18 Arms*

	All	Adverse Reaction	ons ^a	Grade 3/4 Adverse Reactions ^b		
Body System Adverse Reaction	Rd Continuous (N = 532)	Rd18 (N = 540)	MPT (N = 541)	Rd Continuous (N = 532)	Rd18 (N = 540)	MPT (N = 541)
General disorders and administration si	te conditions					
Fatigue [%]	173 (32.5)	177 (32.8)	154 (28.5)	39 (7.3)	46 (8.5)	31 (5.7)
Asthenia	150 (28.2)	123 (22.8)	124 (22.9)	41 (7.7)	33 (6.1)	32 (5.9)
Pyrexia ^c	114 (21.4)	102 (18.9)	76 (14.0)	13 (2.4)	7 (1.3)	7 (1.3)
Non-cardiac chest pain ^f	29 (5.5)	31 (5.7)	18 (3.3)	<1%	< 1%	< 1%
Gastrointestinal disorders	(. ()	- ()			
Diarrhea	242 (45.5)	208 (38.5)	89 (16.5)	21 (3.9)	18 (3.3)	8 (1.5)
Abdominal pain% f	109 (20.5)	78 (14.4)	60 (11.1)	7 (1.3)	9 (1.7)	< 1%
Dyspepsia ^f	57 (10.7)	28 (5.2)	36 (6.7)	<1%	< 1%	0 (0.0)
Musculoskeletal and connective tissue d		, ,	, ,	•	I.	/
Back pain ^c	170 (32.0)	145 (26.9)	116 (21.4)	37 (7.0)	34 (6.3)	28 (5.2)
Muscle spasms ^f	109 (20.5)	102 (18.9)	61 (11.3)	< 1%	< 1%	< 1%
Arthralgia ^f	101 (19.0)	71 (13.1)	66 (12.2)	9 (1.7)	8 (1.5)	8 (1.5)
Bone pain ^f	87 (16.4)	77 (14.3)	62 (11.5)	16 (3.0)	15 (2.8)	14 (2.6)
Pain in extremity ^f	79 (14.8)	66 (12.2)	61 (11.3)	8 (1.5)	8 (1.5)	7 (1.3)
Musculoskeletal pain ^f	67 (12.6)	59 (10.9)	36 (6.7)	< 1%	< 1%	< 1%
Musculoskeletal chest pain ^f	60 (11.3)	51 (9.4)	39 (7.2)	6 (1.1)	< 1%	< 1%
Muscular weakness ^f	43 (8.1)	35 (6.5)	29 (5.4)	< 1%	8 (1.5)	< 1%
Neck pain ^f	40 (7.5)	19 (3.5)	10 (1.8)	< 1%	< 1%	< 1%
Infections and infestations		. , ,	. , ,		•	•
Bronchitis ^c	90 (16.9)	59 (10.9)	43 (7.9)	9 (1.7)	6 (1.1)	3 (0.6)
Nasopharyngitis ^f	80 (15.0)	54 (10.0)	33 (6.1)	0 (0.0)	0 (0.0)	0 (0.0)
Urinary tract infection ^f	76 (14.3)	63 (11.7)	41 (7.6)	8 (1.5)	8 (1.5)	< 1%
Upper respiratory tract infection ^{c% f}	69 (13.0)	53 (9.8)	31 (5.7)	< 1%	8 (1.5)	< 1%
Pneumonia ^{c@}	93 (17.5)	87 (16.1)	56 (10.4)	60 (11.3)	57 (10.5)	41 (7.6)
Respiratory tract infection%	35 (6.6)	25 (4.6)	21 (3.9)	7 (1.3)	4 (0.7)	1 (0.2)
Influenza ^f	33 (6.2)	23 (4.3)	15 (2.8)	< 1%	< 1%	0 (0.0)
Gastroenteritis ^f	32 (6.0)	17 (3.1)	13 (2.4)	0 (0.0)	< 1%	< 1%
Lower respiratory tract infection	29 (5.5)	14 (2.6)	16 (3.0)	10 (1.9)	3 (0.6)	3 (0.6)
Rhinitis ^f	29 (5.5)	24 (4.4)	14 (2.6)	0 (0.0)	0 (0.0)	0 (0.0)
Cellulitis ^c	< 5%	< 5%	< 5%	8 (1.5)	3 (0.6)	2 (0.4)
Sepsis ^{c@}	33 (6.2)	26 (4.8)	18 (3.3)	26 (4.9)	20 (3.7)	13 (2.4)
Nervous system disorders						
Headache ^f	75 (14.1)	52 (9.6)	56 (10.4)	< 1%	< 1%	< 1%
Dysgeusia ^f	39 (7.3)	45 (8.3)	22 (4.1)	< 1%	0 (0.0)	< 1%
Blood and lymphatic system disorders ^d						
Anemia	233 (43.8)	193 (35.7)	229 (42.3)	97 (18.2)	85 (15.7)	102 (18.9)
Neutropenia	186 (35.0)	178 (33.0)	328 (60.6)	148 (27.8)	143 (26.5)	243 (44.9)
Thrombocytopenia	104 (19.5)	100 (18.5)	135 (25.0)	44 (8.3)	43 (8.0)	60 (11.1)
Febrile neutropenia	7 (1.3)	17 (3.1)	15 (2.8)	6 (1.1)	16 (3.0)	14 (2.6)
Pancytopenia	5 (0.9)	6 (1.1)	7 (1.3)	1 (0.2)	3 (0.6)	5 (0.9)

	All	Adverse Reaction	ons ^a	Grade	3/4 Adverse Rea	actions ^b
Body System Adverse Reaction	Rd Continuous (N = 532)	Rd18 (N = 540)	MPT (N = 541)	Rd Continuous (N = 532)	Rd18 (N = 540)	MPT (N = 541)
Respiratory, thoracic and mediastinal disor	ders					
Cough ^f	121 (22.7)	94 (17.4)	68 (12.6)	< 1%	< 1%	< 1%
Dyspnea ^{c,e}	117 (22.0)	89 (16.5)	113 (20.9)	30 (5.6)	22 (4.1)	18 (3.3)
Epistaxis ^f	32 (6.0)	31 (5.7)	17 (3.1)	< 1%	< 1%	0 (0.0)
Oropharyngeal pain f	30 (5.6)	22 (4.1)	14 (2.6)	0 (0.0)	0 (0.0)	0 (0.0)
Dyspnea exertional ^e	27 (5.1)	29 (5.4)	< 5%	6 (1.1)	2 (0.4)	0 (0.0)
Metabolism and nutrition disorders						
Decreased appetite	123 (23.1)	115 (21.3)	72 (13.3)	14 (2.6)	7 (1.3)	5 (0.9)
Hypokalemia [%]	91 (17.1)	62 (11.5)	38 (7.0)	35 (6.6)	20 (3.7)	11 (2.0)
Hyperglycemia	62 (11.7)	52 (9.6)	19 (3.5)	28 (5.3)	23 (4.3)	9 (1.7)
Hypocalcemia	57 (10.7)	56 (10.4)	31 (5.7)	23 (4.3)	19 (3.5)	8 (1.5)
Dehydration%	25 (4.7)	29 (5.4)	17 (3.1)	8 (1.5)	13 (2.4)	9 (1.7)
Gout ^e	< 5%	< 5%	< 5%	8 (1.5)	0 (0.0)	0 (0.0)
Diabetes mellitus ^{% e}	< 5%	< 5%	< 5%	8 (1.5)	4 (0.7)	2 (0.4)
Hypophosphatemia ^e	< 5%	< 5%	< 5%	7 (1.3)	3 (0.6)	1 (0.2)
Hyponatremia ^{% e}	< 5%	< 5%	< 5%	7 (1.3)	13 (2.4)	6 (1.1)
Skin and subcutaneous tissue disorders	•					
Rash	139 (26.1)	151 (28.0)	105 (19.4)	39 (7.3)	38 (7.0)	33 (6.1)
Pruritus ^f	47 (8.8)	49 (9.1)	24 (4.4)	< 1%	< 1%	< 1%
Psychiatric disorders	•					
Insomnia	147 (27.6)	127 (23.5)	53 (9.8)	4 (0.8)	6 (1.1)	0 (0.0)
Depression	58 (10.9)	46 (8.5)	30 (5.5)	10 (1.9)	4 (0.7)	1 (0.2)
Vascular disorders						
Deep vein thrombosis ^{c%}	55 (10.3)	39 (7.2)	22 (4.1)	30 (5.6)	20 (3.7)	15 (2.8)
Hypotension ^{c%}	51 (9.6)	35 (6.5)	36 (6.7)	11 (2.1)	8 (1.5)	6 (1.1)
Injury, Poisoning, and Procedural Complic	ations					
Fall ^f	43 (8.1)	25 (4.6)	25 (4.6)	< 1%	6 (1.1)	6 (1.1)
Contusion ^f	33 (6.2)	24 (4.4)	15 (2.8)	< 1%	< 1%	0 (0.0)
Eye disorders						
Cataract	73 (13.7)	31 (5.7)	5 (0.9)	31 (5.8)	14 (2.6)	3 (0.6)
Cataract subcapsular ^e	< 5%	< 5%	< 5%	7 (1.3)	0 (0.0)	0 (0.0)
Investigations						
Weight decreased	72 (13.5)	78 (14.4)	48 (8.9)	11 (2.1)	4 (0.7)	4 (0.7)
Cardiac disorders						
Atrial fibrillation ^c	37 (7.0)	25 (4.6)	25 (4.6)	13 (2.4)	9 (1.7)	6 (1.1)
Myocardial infarction (including acute) ^{e,e}	< 5%	< 5%	< 5%	10 (1.9)	3 (0.6)	5 (0.9)
Renal and Urinary disorders						
Renal failure (including acute) ^{c@,f}	49 (9.2)	54 (10.0)	37 (6.8)	28 (5.3)	33 (6.1)	29 (5.4)
Neoplasms benign, malignant and unspecifi	ed (Incl cysts and					
Squamous cell carcinoma ^{c e}	< 5%	< 5%	< 5%	8 (1.5)	4 (0.7)	0 (0.0)
Basal cell carcinoma ^{c e,f}	< 5%	< 5%	< 5%	< 1%	< 1%	0 (0.0)

Note: A subject with multiple occurrences of an adverse reaction is counted only once under the applicable Body System/Adverse Reaction.

All treatment-emergent adverse reactions in at least 5.0% of subjects in the Rd Continuous or Rd18 Arms and at least a 2.0% higher frequency (%) in either the Rd Continuous or Rd18 Arms compared to the MPT Arm.

b All grade 3 or 4 treatment-emergent adverse reactions in at least 1.0% of subjects in the Rd Continuous or Rd18 Arms and at least a 1.0% higher frequency (%) in either the Rd Continuous or Rd18 Arms compared to the MPT Arm.

c Serious treatment-emergent adverse reactions in at least 1.0% of subjects in the Rd Continuous or Rd18 Arms and at least a 1.0% higher frequency (%) in

either the Rd Continuous or Rd18 Arms compared to the MPT Arm.

d Preferred terms for the blood and lymphatic system disorders body system were included by medical judgment as known adverse reactions for

Rd Continuous/Rd18, and have also been reported as serious.

e Footnote "a" not applicable f Footnote "b" not applicable.

- @ adverse reactions in which at least one resulted in a fatal outcome
- % adverse reactions in which at least one was considered to be life threatening (if the outcome of the reaction was death, it is included with death cases)
- *Adverse reactions include in combined adverse reaction terms:

Abdominal Pain: Abdominal pain, abdominal pain upper, abdominal pain lower, gastrointestinal pain

Pneumonias: Pneumonia, lobar pneumonia, pneumonia pneumococcal, bronchopneumonia, pneumocystis jiroveci pneumonia, pneumonia legionella, pneumonia staphylococcal, pneumonia klebsiella, atypical pneumonia, pneumonia bacterial, pneumonia escherichia, pneumonia streptococcal, pneumonia viral

<u>Sepsis</u>: Sepsis, septic shock, urosepsis, escherichia sepsis, neutropenic sepsis, pneumococcal sepsis, staphylococcal sepsis, bacterial sepsis, meningococcal sepsis, enterococcal sepsis, klebsiella sepsis, pseudomonal sepsis

Rash: Rash, rash pruritic, rash erythematous, rash maculo-papular, rash generalised, rash papular, exfoliative rash, rash follicular, rash macular, drug rash with eosinophilia and systemic symptoms, erythema multiforme, rash pustular

Deep Vein Thrombosis: Deep vein thrombosis, venous thrombosis limb, venous thrombosis

Newly Diagnosed MM - REVLIMID Maintenance Therapy Following Auto-HSCT:

Data were evaluated from 1018 patients in two randomized trials who received at least one dose of REVLIMID 10 mg daily as maintenance therapy after auto-HSCT until progressive disease or unacceptable toxicity, The mean treatment duration for REVLIMID treatment was 30.3 months for Maintenance Study 1 and 24.0 months for Maintenance Study 2 (overall range across both studies from 0.1 to 108 months). As of the cut-off date of 1 Mar 2015, 48 patients (21%) in the Maintenance Study 1 REVLIMID arm were still on treatment and none of the patients in the Maintenance Study 2 REVLIMID arm were still on treatment at the same cut-off date

The adverse reactions listed from Maintenance Study 1 included events reported post-transplant (completion of high-dose melphalan /auto-HSCT), and the maintenance treatment period. In Maintenance Study 2, the adverse reactions were from the maintenance treatment period only. In general, the most frequently reported adverse reactions (more than 20% in the REVLIMID arm) across both studies were neutropenia, thrombocytopenia, leukopenia, anemia, upper respiratory tract infection, bronchitis, nasopharyngitis, cough, gastroenteritis, diarrhea, rash, fatigue, asthenia, muscle spasm and pyrexia. The most frequently reported Grade 3 or 4 reactions (more than 20% in the REVLIMID arm) included neutropenia, thrombocytopenia, and leukopenia. The serious adverse reactions lung infection and neutropenia (more than 4.5%) occurred in the REVLIMID arm.

For REVLIMID, the most common adverse reactions leading to dose interruption were hematologic events (29.7%, data available in Maintenance Study 2 only). The most common adverse reaction leading to dose reduction of REVLIMID were hematologic events (17.7%, data available in Maintenance Study 2 only). The most common adverse reactions leading to discontinuation of REVLIMID were thrombocytopenia (2.7%) in Maintenance Study 1 and neutropenia (2.4%) in Maintenance Study 2.

The frequencies of onset of adverse reactions were generally highest in the first 6 months of treatment and then the frequencies decreased over time or remained stable throughout treatment.

Table 5 summarizes the adverse reactions reported for the REVLIMID and placebo maintenance treatment arms.

Table 5: All Adverse Reactions in ≥5.0% and Grade 3/4 Adverse Reactions in ≥ 1.0% of Patients in the REVLIMID Vs Placebo Arms*

		Maintenar	ce Study 1		Maintenance Study 2			
Body System	All Adverse F	Reactions [a]	Grade 3/4 Reactio		All Adverse	Reactions [a]	Grade 3/4 Adverse Reactions [b]	
Adverse Reaction	REVLIMID (N=224) n (%)	Placebo (N=221) n (%)	REVLIMID (N=224) n (%)	Placebo (N=221) n (%)	REVLIMID (N=293) n (%)	Placebo (N=280) n (%)	REVLIMID (N=293) n (%)	Placebo (N=280) n (%)
Blood and lymphatic s	ystem disorders				1			
Neutropenia c %	177 (79.0)	94 (42.5)	133 (59.4)	73 (33.0)	178 (60.8)	33 (11.8)	158 (53.9)	21 (7.5)
Thrombocytopenia ^c %	162 (72.3)	101 (45.7)	84 (37.5)	67 (30.3)	69 (23.5)	29 (10.4)	38 (13.0)	8 (2.9)
Leukopenia ^c	51 (22.8)	25 (11.3)	45 (20.1)	22 (10.0)	93 (31.7)	21 (7.5)	71 (24.2)	5 (1.8)
Anemia	47 (21.0)	27 (12.2)	23 (10.3)	18 (8.1)	26 (8.9)	15 (5.4)	11 (3.8)	3 (1.1)
Lymphopenia	40 (17.9)	29 (13.1)	37 (16.5)	26 (11.8)	13 (4.4)	3 (1.1)	11 (3.8)	2 (0.7)
Pancytopenia cd%	1 (0.4)	0 (0.0)	0 (0.0)	0 (0.0)	12 (4.1)	1 (0.4)	7 (2.4)	1 (0.4)
Febrile neutropenia c	39 (17.4)	34 (15.4)	39 (17.4)	34 (15.4)	7 (2.4)	1 (0.4)	5 (1.7)	1 (0.4)
Infections and infestat	ions [#]				1			
Upper respiratory tract infection ^e	60 (26.8)	35 (15.8)	7 (3.1)	9 (4.1)	32 (10.9)	18 (6.4)	1 (0.3)	0 (0.0)
Neutropenic infection	40 (17.9)	19 (8.6)	27 (12.1)	14 (6.3)	0 (0.0)	0 (0.0)	0 (0.0)	0 (0.0)
Pneumonias* c %	31 (13.8)	15 (6.8)	23 (10.3)	7 (3.2)	50 (17.1)	13 (4.6)	27 (9.2)	5 (1.8)
Bronchitis ^c	10 (4.5)	9 (4.1)	1 (0.4)	5 (2.3)	139 (47.4)	104 (37.1)	4 (1.4)	1 (0.4)
Nasopharyngitis ^e	5 (2.2)	2 (0.9)	0 (0.0)	0 (0.0)	102 (34.8)	84 (30.0)	1 (0.3)	0 (0.0)
Gastroenteritis ^c	0 (0.0)	0 (0.0)	0 (0.0)	0 (0.0)	66 (22.5)	55 (19.6)	6 (2.0)	0 (0.0)
Rhinitis ^e	2 (0.9)	0 (0.0)	0 (0.0)	0 (0.0)	44 (15.0)	19 (6.8)	0 (0.0)	0 (0.0)
Sinusitis ^e	8 (3.6)	3 (1.4)	0 (0.0)	0 (0.0)	41 (14.0)	26 (9.3)	0 (0.0)	1 (0.4)
Influenza ^c	8 (3.6)	5 (2.3)	2 (0.9)	1 (0.5)	39 (13.3)	19 (6.8)	3 (1.0)	0 (0.0)

		Maintenar	nce Study 1			Maintena	nce Study 2	
Body System Adverse Reaction	All Adverse Reactions [a] Grade 3/4 Adverse			All Adverse	Reactions [a]	Grade 3/4		
	REVLIMID Placebo		Reaction REVLIMID	Reactions [b] REVLIMID Placebo		Placebo	Reactions [b] REVLIMID Placebo	
	(N=224) n (%)	(N=221) n (%)	(N=224) n (%)	(N=221) n (%)	(N=293) n (%)	(N=280) n (%)	(N=293) n (%)	(N=280) n (%)
Lung infection ^c	21 (9.4)	2 (0.9)	19 (8.5)	2 (0.9)	9 (3.1)	4 (1.4)	1 (0.3)	0 (0.0)
Lower respiratory tract infection ^e	13 (5.8)	5 (2.3)	6 (2.7)	4 (1.8)	4 (1.4)	4 (1.4)	0 (0.0)	2 (0.7)
Infection c	12 (5.4)	6 (2.7)	9 (4.0)	5 (2.3)	17 (5.8)	5 (1.8)	0 (0.0)	0 (0.0)
Urinary tract infection c d e	9 (4.0)	5 (2.3)	4 (1.8)	4 (1.8)	22 (7.5)	17 (6.1)	1 (0.3)	0 (0.0)
Lower respiratory tract infection bacterial ^d	6 (2.7)	1 (0.5)	4 (1.8)	0 (0.0)	0 (0.0)	0 (0.0)	0 (0.0)	0 (0.0)
Bacteremia ^d	5 (2.2)	0 (0.0)	4 (1.8)	0 (0.0)	0 (0.0)	0 (0.0)	0 (0.0)	0 (0.0)
Herpes zoster c d	11 (4.9)	10 (4.5)	3 (1.3)	2 (0.9)	29 (9.9)	25 (8.9)	6 (2.0)	2 (0.7)
Sepsis* c d @	2 (0.9)	1 (0.5)	0 (0.0)	0 (0.0)	6 (2.0)	1 (0.4)	4 (1.4)	1 (0.4)
Gastrointestinal disor	ders							
Diarrhea	122 (54.5)	83 (37.6)	22 (9.8)	17 (7.7)	114 (38.9)	34 (12.1)	7 (2.4)	0 (0.0)
Nausea ^e	33 (14.7)	22 (10.0)	16 (7.1)	10 (4.5)	31 (10.6)	28 (10.0)	0 (0.0)	0 (0.0)
Vomiting	17 (7.6)	12 (5.4)	8 (3.6)	5 (2.3)	16 (5.5)	15 (5.4)	1 (0.3)	0 (0.0)
Constipation ^e	12 (5.4)	8 (3.6)	0 (0.0)	0 (0.0)	37 (12.6)	25 (8.9)	2 (0.7)	0 (0.0)
Abdominal pain e	8 (3.6)	7 (3.2)	1 (0.4)	4 (1.8)	31 (10.6)	15 (5.4)	1 (0.3)	1 (0.4)
Abdominal pain upper ^e	0 (0.0)	0 (0.0)	0 (0.0)	0 (0.0)	20 (6.8)	12 (4.3)	1 (0.3)	0 (0.0)
General disorders and								
Asthenia	0 (0.0)	1 (0.5)	0 (0.0)	0 (0.0)	87 (29.7)	53 (18.9)	10 (3.4)	2 (0.7)
Fatigue	51 (22.8)	30 (13.6)	21 (9.4)	9 (4.1)	31 (10.6)	15 (5.4)	3 (1.0)	0 (0.0)
Pyrexia ^e	17 (7.6)	10 (4.5)	2 (0.9)	2 (0.9)	60 (20.5)	26 (9.3)	1 (0.3)	0 (0.0)
Skin and subcutaneou	ıs tissue disordei	rs .	1		1			
Dry skin ^e	9 (4.0)	4 (1.8)	0 (0.0)	0 (0.0)	31 (10.6)	21 (7.5)	0 (0.0)	0 (0.0)
Rash	71 (31.7)	48 (21.7)	11 (4.9)	5 (2.3)	22 (7.5)	17 (6.1)	3 (1.0)	0 (0.0)
Pruritus	9 (4.0)	4 (1.8)	3 (1.3)	0 (0.0)	21 (7.2)	25 (8.9)	2 (0.7)	0 (0.0)
Nervous system disor								
Paresthesia ^e	2 (0.9)	0 (0.0)	0 (0.0)	0 (0.0)	39 (13.3)	30 (10.7)	1 (0.3)	0 (0.0)
Peripheral neuropathy* e	34 (15.2)	30 (13.6)	8 (3.6)	8 (3.6)	29 (9.9)	15 (5.4)	4 (1.4)	2 (0.7)
Headache ^d	11 (4.9)	8 (3.6)	5 (2.2)	1 (0.5)	25 (8.5)	21 (7.5)	0 (0.0)	0 (0.0)
Investigations	16 (7.1)	2 (1 4)	0 (2 0	0 (0 0)	5 (1.7)	5 (1 0)	0 (0 0)	1 (0 4)
Alanine aminotransferase increased	16 (7.1)	3 (1.4)	8 (3.6)	0 (0.0)	5 (1.7)	5 (1.8)	0 (0.0)	1 (0.4)
Aspartate aminotransferase increased ^d	13 (5.8)	5 (2.3)	6 (2.7)	0 (0.0)	2 (0.7)	5 (1.8)	0 (0.0)	0 (0.0)
Metabolism and nutr	ition disorders							
Hypokalemia	24 (10.7)	13 (5.9)	16 (7.1)	12 (5.4)	12 (4.1)	1 (0.4)	2 (0.7)	0 (0.0)
Dehydration	9 (4.0)	5 (2.3)	7 (3.1)	3 (1.4)	0 (0.0)	0 (0.0)	0 (0.0)	0 (0.0)
Hypophosphatemia d	16 (7.1)	15 (6.8)	13 (5.8)	14 (6.3)	0 (0.0)	1 (0.4)	0 (0.0)	0 (0.0)
Musculoskeletal and	connective tissue	disorders		· · · · · · · · · · · · · · · · · · ·		· · · · · · · · · · · · · · · · · · ·	1	
Muscle spasms ^e	0 (0.0)	1 (0.5)	0 (0.0)	0 (0.0)	98 (33.4)	43 (15.4)	1 (0.3)	0 (0.0)
Myalgia ^e	7 (3.1)	8 (3.6)	3 (1.3)	5 (2.3)	19 (6.5)	12 (4.3)	2 (0.7)	1 (0.4)
Musculoskeletal pain	1 (0.4)	1 (0.5)	0 (0.0)	0 (0.0)	19 (6.5)	11 (3.9)	0 (0.0)	0 (0.0)

		Maintena	nce Study 1	y 1 Mainte			nance Study 2		
Body System	All Adverse Reactions [a]			Grade 3/4 Adverse Reactions [b]		All Adverse Reactions [a]		Grade 3/4 Adverse Reactions [b]	
Adverse Reaction	REVLIMID (N=224) n (%)	Placebo (N=221) n (%)	REVLIMID (N=224) n (%)	Placebo (N=221) n (%)	REVLIMID (N=293) n (%)	Placebo (N=280) n (%)	REVLIMID (N=293) n (%)	Placebo (N=280) n (%)	
е									
Hepatobiliary disorde	rs								
Hyperbilirubinemia ^e	34 (15.2)	19 (8.6)	4 (1.8)	2 (0.9)	4 (1.4)	1 (0.4)	2 (0.7)	0 (0.0)	
Respiratory, thoracic	and mediastinal	disorders							
Cough ^e	23 (10.3)	12 (5.4)	3 (1.3)	1 (0.5)	80 (27.3)	56 (20.0)	0 (0.0)	0 (0.0)	
Dyspnea ^{c e}	15 (6.7)	9 (4.1)	8 (3.6)	4 (1.8)	17 (5.8)	9 (3.2)	2 (0.7)	0 (0.0)	
Rhinorrhea ^e	0 (0.0)	3 (1.4)	0 (0.0)	0 (0.0)	15 (5.1)	6 (2.1)	0 (0.0)	0 (0.0)	
Pulmonary embolism	0 (0.0)	0 (0.0)	0 (0.0)	0 (0.0)	3 (1.0)	0 (0.0)	2 (0.7)	0 (0.0)	
Vascular disorders									
Deep vein thrombosis*c d%	8 (3.6)	2 (0.9)	5 (2.2)	2 (0.9)	7 (2.4)	1 (0.4)	4 (1.4)	1 (0.4)	
Neoplasms benign, ma	lignant and uns	pecified (incl o	ysts and polyps)						
Myelodysplastic syndrome ^{cde}	5 (2.2)	0 (0.0)	2 (0.9)	0 (0.0)	3 (1.0)	0 (0.0)	1 (0.3)	0 (0.0)	

Note: AEs are coded to body system /adverse reaction using MedDRA v15.1. A subject with multiple occurrences of an AE is counted only once in each AE category.

Sepsis: Bacterial sepsis, Pneumococcal sepsis, Sepsis, Septic shock, Staphylococcal sepsis

Peripheral neuropathy: Neuropathy peripheral, Peripheral motor neuropathy, Peripheral sensory neuropathy, Polyneuropathy

Deep vein thrombosis: Deep vein thrombosis, Thrombosis, Venous thrombosis

After At Least One Prior Therapy for MM:

Data were evaluated from 703 patients in two studies who received at least one dose of REVLIMID/dexamethasone (353 patients) or placebo/dexamethasone (350 patients).

In the REVLIMID/dexamethasone treatment group, 269 patients (76%) had at least one dose interruption with or without a dose reduction of REVLIMID compared to 199 patients (57%) in the placebo/dexamethasone treatment group. Of these patients who had one dose interruption with or without a dose reduction, 50% in the REVLIMID/dexamethasone treatment group had at least one additional dose interruption with or without a dose reduction compared to 21% in the placebo/dexamethasone treatment group. Most adverse reactions and Grade 3/4 adverse reactions were more frequent in patients who received the combination of REVLIMID/dexamethasone compared to placebo/dexamethasone.

Tables 6, 7, and 8 summarize the adverse reactions reported for REVLIMID/dexamethasone and placebo/dexamethasone groups.

^a All treatment-emergent AEs in at least 5% of patients in the Lenalidomide Maintenance group and at least 2% higher frequency (%) than the Placebo Maintenance group.

^b All grade 3 or 4 treatment-emergent AEs in at least 1% of patients in the Lenalidomide Maintenance group and at least 1% higher frequency (%) than the Placebo Maintenance group.

^c All serious treatment-emergent AEs in at least 1% of patients in the Lenalidomide Maintenance group and at least 1% higher frequency (%) than the Placebo Maintenance group.

d Footnote "a" not applicable for either study

^e Footnote "b" not applicable for either study

^{@ -}ADRs where at least one resulted in a fatal outcome

^{% -} ADRs where at least one was considered to be Life Threatening (if the outcome of the event was death, it is included with death cases)

^{# -} All adverse reactions under Body System of Infections and Infestation except for rare infections of Public Health interest will be considered listed

^{*}Adverse Reactions for combined ADR terms (based on relevant TEAE PTs included in Maintenance Studies 1 and 2 [per MedDRA v 15.1]):

Pneumonias Bronchopneumonia, Lobar pneumonia, Pneumonia pneumonia, Pneumonia pneumonia pneumonia pneumonia streptococcal, Pneumonia viral, Lung disorder, Pneumonitis

Table 6: Adverse Reactions Reported in \geq 5% of Patients and with a \geq 2% Difference in Proportion of Patients Between the REVLIMID/dexamethasone and Placebo/dexamethasone Groups

Body System Adverse Reaction	REVLIMID/Dex* (N=353)	Placebo/Dex * (N=350)
Blood and lymphatic system disorders	n (%)	n (%)
Neutropenia%	149 (42.2)	22 (6.3)
Anemia [@]	111 (31.4)	83 (23.7)
Thrombocytopenia [@]	` ′	
	76 (21.5) 28 (7.9)	37 (10.6)
Leukopenia		4 (1.1)
Lymphopenia	19 (5.4)	5 (1.4)
General disorders and administration site conditions	155 (42.0)	146 (41.7)
Fatigue	155 (43.9)	146 (41.7)
Pyrexia	97 (27.5)	82 (23.4)
Peripheral edema	93 (26.3)	74 (21.1)
Chest Pain	29 (8.2)	20 (5.7)
Lethargy	24 (6.8)	8 (2.3)
Gastrointestinal disorders		
Constipation	143 (40.5)	74 (21.1)
Diarrhea [@]	136 (38.5)	96 (27.4)
Nausea [@]	92 (26.1)	75 (21.4)
Vomiting [@]	43 (12.2)	33 (9.4)
Abdominal Pain [®]	35 (9.9)	22 (6.3)
Dry Mouth	25 (7.1)	13 (3.7)
Musculoskeletal and connective tissue disorders	<u> </u>	
Muscle cramp	118 (33.4)	74 (21.1)
Back pain Bone Pain	91 (25.8) 48 (13.6)	65 (18.6) 39 (11.1)
Pain in Limb	48 (13.0)	32 (9.1)
Nervous system disorders		(>1.1)
Dizziness	82 (23.2)	59 (16.9)
Tremor	75 (21.2)	26 (7.4)
Dysgeusia	54 (15.3)	34 (9.7)
Hypoaesthesia	36 (10.2)	25 (7.1)
Neuropathy ^a	23 (6.5)	13 (3.7)
Respiratory, Thoracic and Mediastinal Disorders		
Dyspnea	83 (23.5)	60 (17.1)
Nasopharyngitis	62 (17.6)	31 (8.9)
Pharyngitis	48 (13.6)	33 (9.4)
Bronchitis	40 (11.3)	30 (8.6)
Infections ^b and infestations	` ′	
Upper respiratory tract infection	87 (24.6)	55 (15.7)
Pneumonia [@]	48 (13.6)	29 (8.3)
Urinary Tract Infection	30 (8.5)	19 (5.4)
Sinusitis	26 (7.4)	16 (4.6)
Skin and subcutaneous system disorders	20 ()	()
Rash ^c	75 (21.2)	33 (9.4)
Sweating Increased	35 (9.9)	25 (7.1)
_		
Dry Skin	33 (9.3)	14 (4.0)
Pruritus	27 (7.6)	18 (5.1)
Metabolism and nutrition disorders		
Anorexia	55 (15.6)	34 (9.7)
Hypokalemia	48 (13.6)	21 (6.0)
Hypocalcemia	31 (8.8)	10 (2.9)

Body System Adverse Reaction	REVLIMID/Dex* (N=353) n (%)	Placebo/Dex * (N=350) n (%)
Appetite Decreased	24 (6.8)	14 (4.0)
Dehydration	23 (6.5)	15 (4.3)
Hypomagnesemia	24 (6.8)	10 (2.9)
Investigations	<u> </u>	
Weight Decreased	69 (19.5)	52 (14.9)
Eye disorders	<u> </u>	
Blurred vision	61 (17.3)	40 (11.4)
Vascular disorders		
Deep vein thrombosis%	33 (9.3)	15 (4.3)
Hypertension	28 (7.9)	20 (5.7)
Hypotension	25 (7.1)	15 (4.3)

Table 7: Grade 3/4 Adverse Reactions Reported in \geq 2% Patients and With a \geq 1% Difference in Proportion of Patients Between the REVLIMID/dexamethasone and Placebo/dexamethasone groups

Body System Adverse Reaction	REVLIMID/Dex# (N=353)	Placebo/Dex# (N=350)
Blood and lymphatic system disorders	n (%)	n (%)
Neutropenia%	118 (33.4)	12 (3.4)
Thrombocytopenia [@]	43 (12.2)	22 (6.3)
Anemia [@]		
	35 (9.9)	20 (5.7)
Leukopenia	14 (4.0)	1 (0.3)
Lymphopenia	10 (2.8)	4 (1.1)
Febrile Neutropenia%	8 (2.3)	0 (0.0)
General disorders and administration site conditions	_	
Fatigue	23 (6.5)	17 (4.9)
Vascular disorders		
Deep vein thrombosis%	29 (8.2)	12 (3.4)
Infections and infestations		
Pneumonia [®]	30 (8.5)	19 (5.4)
Urinary Tract Infection	5 (1.4)	1 (0.3)
Metabolism and nutrition disorders	·	
Hypokalemia	17 (4.8)	5 (1.4)
Hypocalcemia	13 (3.7)	6 (1.7)
Hypophosphatemia	9 (2.5)	0 (0.0)
Respiratory, thoracic and mediastinal disorders	1	
Pulmonary embolism [@]	14 (4.0)	3 (0.9)
Respiratory Distress [@]	4 (1.1)	0 (0.0)
Musculoskeletal and connective tissue disorders	1	
Muscle weakness	20 (5.7)	10 (2.9)
Gastrointestinal disorders	1	
Diarrhea [@]	11 (3.1)	4 (1.1)
Constipation	7 (2.0)	1 (0.3)
Nausea [@]	6 (1.7)	2 (0.6)
Cardiac disorders		
Atrial fibrillation [@]	13 (3.7)	4 (1.1)
Tachycardia	6 (1.7)	1 (0.3)
Cardiac Failure Congestive [@]	5 (1.4)	1 (0.3)
Nervous System disorders		. ,
Syncope	10 (2.8)	3 (0.9)
Dizziness	7 (2.0)	3 (0.9)
Eve Disorders	. ()	- ()

Body System Adverse Reaction	REVLIMID/Dex# (N=353) n (%)	Placebo/Dex [#] (N=350) n (%)
Cataract	6 (1.7)	1 (0.3)
Cataract Unilateral	5 (1.4)	0 (0.0)
Psychiatric Disorder		
Depression	10 (2.8)	6 (1.7)

Table 8: Serious Adverse Reactions Reported in ≥1% Patients and With a ≥1% Difference in Proportion of Patients Between the REVLIMID/dexamethasone and Placebo/dexamethasone Groups

Body System	REVLIMID/Dex ^{&}	Placebo/Dex&
Adverse Reaction	(N=353)	(N=350)
	n (%)	n (%)
Blood and lymphatic system disorders		
Febrile Neutropenia [%]	6 (1.7)	0 (0.0)
Vascular disorders		
Deep vein thrombosis%	26 (7.4)	11 (3.1)
Infections and infestations	,	
Pneumonia [@]	33 (9.3)	21 (6.0)
Respiratory, thoracic, and mediastinal disorders	1	
Pulmonary embolism [@]	13 (3.7)	3 (0.9)
Cardiac disorders	,	
Atrial fibrillation [@]	11 (3.1)	2 (0.6)
Cardiac Failure Congestive [@]	5 (1.4)	0 (0.0)
Nervous system disorders	1	
Cerebrovascular accident [@]	7 (2.0)	3 (0.9)
Gastrointestinal disorders		
Diarrhea [@]	6 (1.7)	2 (0.6)
Musculoskeletal and connective tissue disorders		
Bone Pain	4 (1.1)	0 (0.0)

For Tables 6, 7 and 8 above:

Venous and Arterial Thromboembolism [see Boxed Warning, Warnings and Precautions (5.4)]

VTE and ATE are increased in patients treated with REVLIMID.

Deep vein thrombosis (DVT) was reported as a serious (7.4%) or severe (8.2%) adverse drug reaction at a higher rate in the REVLIMID/dexamethasone group compared to 3.1 % and 3.4% in the placebo/dexamethasone group, respectively in the 2 studies in patients with at least 1 prior therapy with discontinuations due to DVT adverse reactions reported at comparable rates between groups. In the NDMM study, DVT was reported as an adverse reaction (all grades: 10.3%, 7.2%, 4.1%), as a serious adverse reaction (3.6%, 2.0%, 1.7%), and as a Grade 3/4 adverse reaction (5.6%, 3.7%, 2.8%) in the Rd Continuous, Rd18, and MPT Arms, respectively. Discontinuations and dose reductions due to DVT adverse reactions were reported at comparable rates between the Rd Continuous and Rd18 Arms (both <1%). Interruption of REVLIMID treatment due to DVT adverse reactions was reported at comparable rates between the Rd Continuous (2.3%) and Rd18 (1.5%) arms. Pulmonary embolism (PE) was reported as a serious adverse drug reaction (3.7%) or Grade 3/4 (4.0%) at a higher rate in the REVLIMID/dexamethasone group compared to 0.9% (serious or grade 3/4) in the placebo/dexamethasone group in the 2 studies in patients with, at least 1 prior therapy, with discontinuations due to PE adverse reactions reported at comparable rates between groups. In the NDMM study, the frequency of adverse reactions of PE was similar between the Rd Continuous, Rd18, and MPT Arms for adverse reactions (all grades: 3.9%, 3.3%, and 4.3%, respectively), serious adverse reactions (3.8%, 2.8%, and 3.7%, respectively), and grade 3/4 adverse reactions (3.8%, 3.0%, and 3.7%, respectively).

Myocardial infarction was reported as a serious (1.7%) or severe (1.7%) adverse drug reaction at a higher rate in the REVLIMID/dexamethasone group compared to 0.6% and 0.6% respectively in the placebo/dexamethasone group. Discontinuation due to MI (including acute) adverse reactions was 0.8% in REVLIMID/dexamethasone group and none in the placebo/dexamethasone group. In the NDMM study, myocardial infarction (including acute) was reported as an adverse reaction (all grades: 2.4%, 0.6%, and 1.1%), as a serious adverse reaction, (2.3%, 0.6%, and 1.1%), or as a severe adverse reaction (1.9%, 0.6%, and 0.9%) in the Rd Continuous, Rd18, and MPT Arms, respectively.

Stroke (CVA) was reported as a serious (2.3%) or severe (2.0%) adverse drug reaction in the REVLIMID/dexamethasone group compared to 0.9% and 0.9% respectively in the placebo/dexamethasone group. Discontinuation due to stroke (CVA) was 1.4% in REVLIMID/ dexamethasone group and 0.3% in the placebo/dexamethasone group. In the NDMM study, CVA was reported as an adverse reaction (all grades: 0.8%, 0.6%, and 0.6%), as a serious adverse reaction (0.8%, 0.6%, and 0.6%), or as a severe adverse reaction (0.6%, 0.6%, 0.2%) in the Rd Continuous, Rd18, and MPT arms respectively.

^{@ -} adverse reactions in which at least one resulted in a fatal outcome

^{% -} adverse reactions in which at least one was considered to be life threatening (if the outcome of the reaction was death, it is included with death cases)

Median duration of exposure among patients treated with REVLIMID/dexamethasone was 44 weeks while median duration of exposure among patients treated with placebo/dexamethasone was 23 weeks. This should be taken into consideration when comparing frequency of adverse reactions between two treatment groups REVLIMID/dexamethasone vs. placebo/dexamethasone.

Other Adverse Reactions: After At Least One Prior Therapy for MM

In these 2 studies, the following adverse drug reactions (ADRs) not described above that occurred at \geq 1% rate and of at least twice of the placebo percentage rate were reported:

Blood and lymphatic system disorders: pancytopenia, autoimmune hemolytic anemia

Cardiac disorders: bradycardia, myocardial infarction, angina pectoris

Endocrine disorders: hirsutism

Eye disorders: blindness, ocular hypertension

Gastrointestinal disorders: gastrointestinal hemorrhage, glossodynia General disorders and administration site conditions: malaise

Investigations: liver function tests abnormal, alanine aminotransferase increased

Nervous system disorders: cerebral ischemia

Psychiatric disorders: mood swings, hallucination, loss of libido

Reproductive system and breast disorders: erectile dysfunction

Respiratory, thoracic and mediastinal disorders: cough, hoarseness

Skin and subcutaneous tissue disorders: exanthem, skin hyperpigmentation

Myelodysplastic Syndromes:

A total of 148 patients received at least 1 dose of 10 mg REVLIMID in the del 5q MDS clinical study. At least one adverse event was reported in all of the 148 patients who were treated with the 10 mg starting dose of REVLIMID. The most frequently reported adverse events were related to blood and lymphatic system disorders, skin and subcutaneous tissue disorders, gastrointestinal disorders, and general disorders and administrative site conditions.

Thrombocytopenia (61.5%; 91/148) and neutropenia (58.8%; 87/148) were the most frequently reported adverse events. The next most common adverse events observed were diarrhea (48.6%; 72/148), pruritus (41.9%; 62/148), rash (35.8%; 53/148) and fatigue (31.1%; 46/148). Table 9 summarizes the adverse events that were reported in \geq 5% of the REVLIMID treated patients in the del 5q MDS clinical study. Table 10 summarizes the most frequently observed Grade 3 and Grade 4 adverse reactions regardless of relationship to treatment with REVLIMID. In the single-arm studies conducted, it is often not possible to distinguish adverse events that are drug-related and those that reflect the patient's underlying disease.

Table 9: Summary of Adverse Events Reported in ≥5% of the REVLIMID Treated Patients in del 5q MDS Clinical Study

	10 m	ng Overall
Body System		
Adverse Event [a]	(N=1	148)
Patients with at least one adverse event	148	(100.0)
Blood and Lymphatic System Disorders		
Thrombocytopenia	91	(61.5)
Neutropenia	87	(58.8)
Anemia	17	(11.5)
Leukopenia	12	(8.1)
Febrile Neutropenia	8	(5.4)
Skin and Subcutaneous Tissue Disorders		
Pruritus	62	(41.9)
Rash	53	(35.8)
Dry Skin	21	(14.2)
Contusion	12	(8.1)
Night Sweats	12	(8.1)
Sweating Increased	10	(6.8)
Ecchymosis	8	(5.4)
Erythema	8	(5.4)
Gastrointestinal Disorders		
Diarrhea	72	(48.6)
Constipation	35	(23.6)
Nausea	35	(23.6)
Abdominal Pain	18	(12.2)
Vomiting	15	(10.1)
Abdominal Pain Upper	12	(8.1)
Dry Mouth	10	(6.8)
Loose Stools	9	(6.1)
Respiratory, Thoracic and Mediastinal Disorders		
Nasopharyngitis	34	(23.0)
Cough	29	(19.6)
Dyspnea	25	(16.9)
Pharyngitis	23	(15.5)
Epistaxis	22	(14.9)
Dyspnea Exertional	10	(6.8)
Rhinitis	10	(6.8)
Bronchitis	9	(6.1)

General Disorders and Administration Site Conditions		
Fatigue	46	(31.1)
Pyrexia	31	(20.9)
Edema Peripheral	30	(20.3)
Asthenia	22	(14.9)
Edema	15	(10.1)
Pain	10	(6.8)
Rigors	9	(6.1)
Chest Pain	8	(5.4)
Musculoskeletal and Connective Tissue Disorders	0	(3.4)
Arthralgia	32	(21.6)
Back Pain	31	(20.9)
Muscle Cramp	27	(18.2)
Pain in Limb	16	(10.8)
Myalgia	13	(8.8)
Peripheral Swelling	12	(8.1)
Nervous System Disorders	12	(0.1)
Dizziness	29	(19.6)
Headache	29	(19.6)
Hypoesthesia	10	(6.8)
Dysgeusia	9	(6.1)
Peripheral Neuropathy	8	(5.4)
Infections and Infestations	- 0	(5.1)
Upper Respiratory Tract Infection	22	(14.9)
Pneumonia	17	(11.5)
Urinary Tract Infection	16	(10.8)
Sinusitis	12	(8.1)
Cellulitis	8	(5.4)
Metabolism and Nutrition Disorders		()
Hypokalemia	16	(10.8)
Anorexia	15	(10.1)
Hypomagnesemia	9	(6.1)
Investigations		, ,
Alanine Aminotransferase Increased	12	(8.1)
Psychiatric Disorders		
Insomnia	15	(10.1)
Depression	8	(5.4)
Renal and Urinary Disorders		
Dysuria	10	(6.8)
Vascular Disorders		• •
Hypertension	9	(6.1)
Endocrine Disorders		. ,
Acquired Hypothyroidism	10	(6.8)
Cardiac Disorders		
Palpitations	8	(5.4)
<u> </u>	_	\ /

[[]a] Body System and adverse events are coded using the MedDRA dictionary. Body System and adverse events are listed in descending order of frequency for the Overall column. A patient with multiple occurrences of an AE is counted only once in the AE category.

Table 10: Most Frequently Observed Grade 3 and 4 Adverse Events [1]
Regardless of Relationship to Study Drug Treatment

	10	
Adverse Events [2]	10 mg	
Adverse Events '	(N=148)	
Patients with at least one Grade 3/4 AE	131 (88.5)	
Neutropenia	79 (53.4)	
Thrombocytopenia	74 (50.0)	
Pneumonia	11 (7.4)	
Rash	10 (6.8)	
Anemia	9 (6.1)	
Leukopenia	8 (5.4)	
Fatigue	7 (4.7)	
Dyspnea	7 (4.7)	
Back Pain	7 (4.7)	
Febrile Neutropenia	6 (4.1)	
Nausea	6 (4.1)	
Diarrhea	5 (3.4)	
Pyrexia	5 (3.4)	
Sepsis	4 (2.7)	
Dizziness	4 (2.7)	
Granulocytopenia	3 (2.0)	
Chest Pain	3 (2.0)	

Pulmonary Embolism	3 (2.0)
Respiratory Distress	3 (2.0)
Pruritus	3 (2.0)
Pancytopenia	3 (2.0)
Muscle Cramp	3 (2.0)
Respiratory Tract Infection	2 (1.4)
Upper Respiratory Tract Infection	2 (1.4)
Asthenia	2 (1.4)
Multi-organ Failure	2 (1.4)
Epistaxis	2 (1.4)
Нурохіа	2 (1.4)
Pleural Effusion	2 (1.4)
Pneumonitis	2 (1.4)
Pulmonary Hypertension	2 (1.4)
Vomiting	2 (1.4)
Sweating Increased	2 (1.4)
Arthralgia	2 (1.4)
Pain in Limb	2 (1.4)
Headache	2 (1.4)
Syncope	2 (1.4)

^[1] Adverse events with frequency ≥1% in the 10 mg Overall group. Grade 3 and 4 are based on National Cancer Institute Common Toxicity Criteria version 2.

In other clinical studies of REVLIMID in MDS patients, the following serious adverse events (regardless of relationship to study drug treatment) not described in Table 9 or 10 were reported:

Blood and lymphatic system disorders: warm type hemolytic anemia, splenic infarction, bone marrow depression, coagulopathy, hemolysis, hemolytic anemia, refractory anemia

Cardiac disorders: cardiac failure congestive, atrial fibrillation, angina pectoris, cardiac arrest, cardiac failure, cardio-respiratory arrest, cardiomyopathy, myocardial infarction, myocardial ischemia, atrial fibrillation aggravated, bradycardia, cardiogenic shock, pulmonary edema, supraventricular arrhythmia, tachyarrhythmia, ventricular dysfunction

Ear and labyrinth disorders: vertigo

Endocrine disorders: Basedow's disease

Gastrointestinal disorders: gastrointestinal hemorrhage, colitis ischemic, intestinal perforation, rectal hemorrhage, colonic polyp, diverticulitis, dysphagia, gastritis, gastroenteritis, gastroesophageal reflux disease, obstructive inguinal hernia, irritable bowel syndrome, melena, pancreatitis due to biliary obstruction, pancreatitis, perirectal abscess, small intestinal obstruction, upper gastrointestinal hemorrhage

General disorders and administration site conditions: disease progression, fall, gait abnormal, intermittent pyrexia, nodule, rigors, sudden death

Hepatobiliary disorders: hyperbilirubinemia, cholecystitis, acute cholecystitis, hepatic failure

Immune system disorders: hypersensitivity

Infections and infestations: infection bacteremia, central line infection, clostridial infection, ear infection, *Enterobacter* sepsis, fungal infection, herpes viral infection NOS, influenza, kidney infection, *Klebsiella* sepsis, lobar pneumonia, localized infection, oral infection, *Pseudomonas* infection, septic shock, sinusitis acute, sinusitis, *Staphylococcal* infection, urosepsis

Injury, poisoning and procedural complications: femur fracture, transfusion reaction, cervical vertebral fracture, femoral neck fracture, fractured pelvis, hip fracture, overdose, post procedural hemorrhage, rib fracture, road traffic accident, spinal compression fracture

Investigations: blood creatinine increased, hemoglobin decreased, liver function tests abnormal, troponin I increased

Metabolism and nutrition disorders: dehydration, gout, hypernatremia, hypoglycemia

Musculoskeletal and connective tissue disorders: arthritis, arthritis aggravated, gouty arthritis, neck pain, chondrocalcinosis pyrophosphate

Neoplasms benign, malignant and unspecified: acute leukemia, acute myeloid leukemia, bronchoalveolar carcinoma, lung cancer metastatic, lymphoma, prostate cancer metastatic

Nervous system disorders: cerebrovascular accident, aphasia, cerebellar infarction, cerebral infarction, depressed level of consciousness, dysarthria, migraine, spinal cord compression, subarachnoid hemorrhage, transient ischemic attack

Psychiatric disorders: confusional state

Renal and urinary disorders: renal failure, hematuria, renal failure acute, azotemia, calculus ureteric, renal mass

Reproductive system and breast disorders: pelvic pain

Respiratory, thoracic and mediastinal disorders: bronchitis, chronic obstructive airways disease exacerbated, respiratory failure, dyspnea exacerbated, interstitial lung disease, lung infiltration, wheezing

Skin and subcutaneous tissue disorders: acute febrile neutrophilic dermatosis

Vascular system disorders: deep vein thrombosis, hypotension, aortic disorder, ischemia, thrombophlebitis superficial, thrombosis

Mantle Cell Lymphoma:

^[2] Adverse events are coded using the MedDRA dictionary. A patient with multiple occurrences of an AE is counted only once in the adverse event category.

In the MCL trial, a total of 134 patients received at least 1 dose of REVLIMID. Their median age was 67 (range 43-83) years, 128/134 (96%) were Caucasian, 108/134 (81%) were males and 82/134 (61%) had duration of MCL for at least 3 years.

Table 11 summarizes the most frequently observed adverse reactions regardless of relationship to treatment with REVLIMID. Across the 134 patients treated in this study, median duration of treatment was 95 days (1-1002 days). Seventy-eight patients (58%) received 3 or more cycles of therapy, 53 patients (40%) received 6 or more cycles, and 26 patients (19%) received 12 or more cycles. Seventy-six patients (57%) underwent at least one dose interruption due to adverse events, and 51 patients (38%) underwent at least one dose reduction due to adverse events. Twenty-six patients (19%) discontinued treatment due to adverse events.

Table 11: Incidence of Adverse Reactions (≥10%) or Grade 3 / 4 AE (in at least 2 patients) in Mantle Cell Lymphoma

Body System Adverse Reaction	All AEs ¹ (N=134) n (%)	Grade 3/4 AEs² (N=134) n (%)
General disorders and administration site co	nditions	
Fatigue	45 (34)	9 (7)
Pyrexia ^{\$}	31 (23)	3 (2)
Edema peripheral	21 (16)	0
Asthenia ^{\$}	19 (14)	4 (3)
General physical health deterioration	3 (2)	2 (1)
Gastrointestinal disorders	•	
Diarrhea ^{\$}	42 (31)	8 (6)
Nausea ^{\$}	40 (30)	1 (<1)
Constipation	21 (16)	1 (<1)
Vomiting ^{\$}	16 (12)	1 (<1)
Abdominal pain ^{\$}	13 (10)	5 (4)
Musculoskeletal and connective tissue disord	lers	
Back pain	18 (13)	2 (1)
Muscle spasms	17 (13)	1 (<1)
Arthralgia	11 (8)	2 (1)
Muscular weakness ^{\$}	8 (6)	2 (1)
Respiratory, thoracic and mediastinal disord	lers	
Cough	38 (28)	1 (<1)
Dyspnea ^s	24 (18)	8 (6)
Pleural Effusion	10 (7)	2(1)
Нурохіа	3 (2)	2(1)
Pulmonary embolism	3 (2)	2(1)
Respiratory distress ^{\$}	2(1)	2(1)

Body System	All AEs ¹ (N=134)	Grade 3/4 AEs ² (N=134)
Adverse Reaction	n (%)	n (%)
Oropharyngeal pain	13 (10)	0
Infections and infestations		<u> </u>
Pneumonia ^{@ \$}	19 (14)	12 (9)
Upper respiratory tract infection	17 (13)	0
Cellulitis ^{\$}	3 (2)	2(1)
Bacteremia ^{\$}	2(1)	2(1)
Staphylococcal sepsis ^{\$}	2(1)	2(1)
Urinary tract infection ⁸	5 (4)	2(1)
Skin and subcutaneous tissue disorders		
Rash +	30 (22)	2 (1)
Pruritus	23 (17)	1 (<1)
Blood and lymphatic system disorders	-	1
Neutropenia	65 (49)	58 (43)
Thrombocytopenia%\$	48 (36)	37 (28)
Anemia ^{\$}	41 (31)	15 (11)
Leukopenia ^{\$}	20 (15)	9 (7)
Lymphopenia	10 (7)	5 (4)
Febrile neutropenia ^{\$}	8 (6)	8 (6)
Metabolism and nutrition disorders	-	1
Decreased appetite	19 (14)	1 (<1)
Hypokalemia	17 (13)	3 (2)
Dehydration [§]	10 (7)	4 (3)
Hypocalcemia	4 (3)	2 (1)
Hyponatremia	3 (2)	3 (2)
Renal and urinary disorders	-	1
Renal failure ^s	5 (4)	2 (1)
Vascular disorders	-	
Hypotension ^{@ \$}	9 (7)	4 (3)
Deep vein thrombosis ^{\$}	5 (4)	5 (4)
Neoplasms benign, malignant and unspecif	fied (including cysts and polyps)	•
Tumor flare	13 (10)	0
Squamous cell carcinoma of skin ^s	4 (3)	4 (3)
Investigations	1	1
Weight decreased	17 (13)	0

¹-MCL trial AEs – All treatment emergent AEs with ≥10% of subjects
²-MCL trial Grade 3/4 AEs – All treatment-emergent Grade 3/4 AEs in 2 or more subjects
⁸-MCL trial Serious AEs – All treatment-emergent SAEs in 2 or more subjects

^{**-} AEs where at least one resulted in a fatal outcome

**- AEs where at least one was considered to be Life Threatening (if the outcome of the event was death, it is included with death cases)

**- AEs where at least one was considered to be Life Threatening (if the outcome of the event was death, it is included with death cases)

**- All adverse reactions under Body System of Infections except for rare infections of Public Health interest will be considered listed

*- All adverse reactions under HLT of Rash will be considered listed

The following adverse events which have occurred in other indications and not described above have been reported (5%-10%) in patients treated with REVLIMID monotherapy for mantle cell lymphoma.

General disorders and administration site conditions: Chills
Musculoskeletal and connective tissue disorders: Pain in extremity
Nervous system disorders: Dysgeusia, headache, neuropathy peripheral
Infections and infestations: Respiratory tract infection, sinusitis, nasopharyngitis

Skin and subcutaneous tissue disorders: Dry skin, night sweats

The following serious adverse events not described above and reported in 2 or more patients treated with REVLIMID monotherapy for mantle cell lymphoma.

Respiratory, thoracic, and mediastinal disorders: Chronic obstructive pulmonary disease

Infections and infestations: Clostridium difficile colitis, sepsis

Neoplasms benign, malignant and unspecified (including cysts and polyps): Basal cell carcinoma

Cardiac disorder: Supraventricular tachycardia

6.2 Postmarketing Experience

The following adverse drug reactions have been identified from the worldwide post-marketing experience with REVLIMID. Because these reactions are reported voluntarily from a population of uncertain size, it is not always possible to reliably estimate their frequency or establish a causal relationship to drug exposure [see Warnings and Precautions Section (5.7 to 5.10, and 5.12)]

Skin and subcutaneous tissue disorders: Stevens-Johnson Syndrome, toxic epidermal necrolysis

Immune system disorders: Angioedema, acute graft-versus-host disease (following allogeneic hematopoietic transplant)

Neoplasms benign, malignant and unspecified (incl cysts and polyps): Tumor lysis syndrome, tumor flare reaction

Respiratory, thoracic and mediastinal disorders: Pneumonitis

Hepatobiliary disorders: Hepatic failure (including fatality), toxic hepatitis, cytolytic hepatitis, cholestatic hepatitis, mixed cytolytic/cholestatic hepatitis, transient abnormal liver laboratory tests

Infections and infestations: Viral reactivation (such as hepatitis B virus and herpes zoster)

Endocrine disorders: Hypothyroidism, hyperthyroidism

7 DRUG INTERACTIONS

7.1 Digoxin

When digoxin was co-administered with multiple doses of REVLIMID (10 mg/day) the digoxin C_{max} and AUC_{inf} were increased by 14%. Periodic monitoring of digoxin plasma levels, in accordance with clinical judgment and based on standard clinical practice in patients receiving this medication, is recommended during administration of REVLIMID.

7.2 Concomitant Therapies That May Increase the Risk of Thrombosis

Erythropoietic agents, or other agents that may increase the risk of thrombosis, such as estrogen containing therapies, should be used with caution after making a benefit-risk assessment in patients receiving REVLIMID [see Warnings and Precautions (5.4)].

7.3 Warfarin

Co-administration of multiple doses of REVLIMID (10 mg/day) with a single dose of warfarin (25 mg) had no effect on the pharmacokinetics of lenalidomide or R- and S-warfarin. Expected changes in laboratory assessments of PT and INR were observed after warfarin administration, but these changes were not affected by concomitant REVLIMID administration. It is not known whether there is an interaction between dexamethasone and warfarin. Close monitoring of PT and INR is recommended in patients with MM taking concomitant warfarin.

8 USE IN SPECIFIC POPULATIONS

8.1 Pregnancy

Pregnancy Exposure Registry

There is a pregnancy exposure registry that monitors pregnancy outcomes in females exposed to REVLIMID during pregnancy as well as female partners of male patients who are exposed to REVLIMID. This registry is also used to understand the root cause for the pregnancy. Report any suspected fetal exposure to REVLIMID to the FDA via the MedWatch program at 1-800-FDA-1088 and also to Celgene Corporation at 1-888-423-5436.

Risk Summary

Based on the mechanism of action [see Clinical Pharmacology (12.1)] and findings from animal studies [see Data], REVLIMID can cause embryo-fetal harm when administered to a pregnant female and is contraindicated during pregnancy [see Boxed Warning, Contraindications (4.1), and Use in Specific Populations (5.1)].

REVLIMID is a thalidomide analogue. Thalidomide is a human teratogen, inducing a high frequency of severe and life-threatening birth defects such as amelia (absence of limbs), phocomelia (short limbs), hypoplasticity of the bones, absence of bones, external ear abnormalities (including anotia, micropinna, small or absent external auditory canals), facial palsy, eye abnormalities (anophthalmos, microphthalmos), and congenital heart defects. Alimentary tract, urinary tract, and genital malformations have also been documented and mortality at or shortly after birth has been reported in about 40% of infants.

Lenalidomide caused thalidomide-type limb defects in monkey offspring. Lenalidomide crossed the placenta after administration to pregnant rabbits and pregnant rats [see Data]. If this drug is used during pregnancy, or if the patient becomes pregnant while taking this drug, the patient should be apprised of the potential risk to a fetus.

If pregnancy does occur during treatment, immediately discontinue the drug. Under these conditions, refer patient to an obstetrician/gynecologist experienced in reproductive toxicity for further evaluation and counseling. Report any suspected fetal exposure to REVLIMID to the FDA via the MedWatch program at 1-800-FDA-1088 and also to Celgene Corporation at 1-888-423-5436.

The estimated background risk of major birth defects and miscarriage for the indicated population is unknown. The estimated background risk in the U.S. general population of major birth defects is 2%-4% and of miscarriage is 15%-20% of clinically recognized pregnancies.

Data

Animal data

In an embryo-fetal developmental toxicity study in monkeys, teratogenicity, including thalidomide-like limb defects, occurred in offspring when pregnant monkeys received oral lenalidomide during organogenesis. Exposure (AUC) in monkeys at the lowest dose was 0.17 times the human exposure at the maximum recommended human dose (MRHD) of 25 mg. Similar studies in pregnant rabbits and rats at 20 times and 200 times the MRHD respectively, produced embryo lethality in rabbits and no adverse reproductive effects in rats.

In a pre- and post-natal development study in rats, animals received lenalidomide from organogenesis through lactation. The study revealed a few adverse effects on the offspring of female rats treated with lenalidomide at doses up to 500 mg/kg (approximately 200 times the human dose of 25 mg based on body surface area). The male offspring exhibited slightly delayed sexual maturation and the female offspring had slightly lower body weight gains during gestation when bred to male offspring. As with thalidomide, the rat model may not adequately address the full spectrum of potential human embryo-fetal developmental effects for lenalidomide.

Following daily oral administration of lenalidomide from Gestation Day 7 through Gestation Day 20 in pregnant rabbits, fetal plasma lenalidomide concentrations were approximately 20-40% of the maternal C_{max} . Following a single oral dose to pregnant rats, lenalidomide was detected in fetal plasma and tissues; concentrations of radioactivity in fetal tissues were generally lower than those in maternal tissues. These data indicated that lenalidomide crossed the placenta.

8.2 Lactation

Risk Summary

There is no information regarding the presence of lenalidomide in human milk, the effects of REVLIMID on the breastfed infant, or the effects of REVLIMID on milk production. Because many drugs are excreted in human milk and because of the potential for adverse reactions in breastfed infants from REVLIMID, advise women not to breastfeed during treatment with REVLIMID.

8.3 Females and Males of Reproductive Potential

Pregnancy Testing

REVLIMID can cause fetal harm when administered during pregnancy [see Use in Specific Populations (8.1)]. Verify the pregnancy status of females of reproductive potential prior to initiating REVLIMID therapy and during therapy. Advise females of reproductive potential that they must avoid pregnancy 4 weeks before therapy, while taking REVLIMID, during dose interruptions and for at least 4 weeks after completing therapy.

Females of reproductive potential must have 2 negative pregnancy tests before initiating REVLIMID. The first test should be performed within 10-14 days, and the second test within 24 hours prior to prescribing REVLIMID. Once treatment has started and during dose interruptions, pregnancy testing for females of reproductive potential should occur weekly during the first 4 weeks of use, then pregnancy testing should be repeated every 4 weeks in females with regular menstrual cycles. If menstrual cycles are irregular, the pregnancy testing should occur every 2 weeks. Pregnancy testing and counseling should be performed if a patient misses her period or if there is any abnormality in her menstrual bleeding. REVLIMID treatment must be discontinued during this evaluation.

Contraception

Females

Females of reproductive potential must commit either to abstain continuously from heterosexual sexual intercourse or to use 2 methods of reliable birth control simultaneously: one highly effective form of contraception – tubal ligation, IUD, hormonal (birth control pills, injections, hormonal patches, vaginal rings, or implants), or partner's vasectomy, and 1 additional effective contraceptive method – male latex or synthetic condom, diaphragm, or cervical cap. Contraception must begin 4 weeks prior to initiating treatment with REVLIMID, during therapy, during dose interruptions, and continuing for 4 weeks following discontinuation of REVLIMID therapy. Reliable contraception is indicated even where there has been a history of infertility, unless due to hysterectomy. Females of reproductive potential should be referred to a qualified provider of contraceptive methods, if needed.

Males

Lenalidomide is present in the semen of males who take REVLIMID. Therefore, males must always use a latex or synthetic condom during any sexual contact with females of reproductive potential while taking REVLIMID and for up to 4 weeks after discontinuing REVLIMID, even if they have undergone a successful vasectomy. Male patients taking REVLIMID must not donate sperm.

8.4 Pediatric Use

Safety and effectiveness have not been established in pediatric patients.

8.5 Geriatric Use

MM In Combination: Overall, of the 1613 patients in the NDMM study who received study treatment, 94% (1521/1613) were 65 years of age or older, while 35% (561/1613) were over 75 years of age. The percentage of patients over age 75 was similar between study arms (Rd Continuous: 33%; Rd18: 34%; MPT: 33%). Overall, across all treatment arms, the frequency in most of the AE categories (eg, all AEs, grade 3/4 AEs, serious AEs) was higher in older (> 75 years of age) than in younger (≤ 75 years of age) subjects. Grade 3 or 4 AEs in the General Disorders and Administration Site Conditions body system were consistently reported at a higher frequency (with a difference of at least 5%) in older subjects than in younger subjects across all treatment arms. Grade 3 or 4 TEAEs in the Infections and Infestations, Cardiac Disorders (including cardiac failure and congestive cardiac failure), Skin and Subcutaneous Tissue Disorders, and Renal and Urinary Disorders (including renal failure) body systems were also reported slightly, but consistently, more frequently (<5% difference), in older subjects than in younger subjects across all treatment arms. For other body systems (e.g., Blood and Lymphatic System Disorders, Infections and Infestations, Cardiac Disorders, Vascular Disorders), there was a less consistent trend for increased frequency of grade 3/4 AEs in older vs younger subjects across all treatment arms. Serious AEs were generally reported at a higher frequency in the older subjects than in the younger subjects across all treatment arms.

MM Maintenance Therapy: Overall, 10% (106/1018) of patients were 65 years of age or older, while no patients were over 75 years of age. Grade 3 or 4 AEs were higher in the REVLIMID arm (more than 5% higher) in the patients 65 years of age or older versus younger patients. The frequency of Grade 3 or 4 AEs in the Blood and Lymphatic System Disorders were higher in the REVLIMID arm (more than 5% higher) in the patients 65 years of age or older versus younger patients. There were not a sufficient number of patients 65 years of age or older in REVLIMID maintenance studies who experienced either a serious AE, or discontinued therapy due to an AE to determine whether elderly patients respond relative to safety differently from younger patients.

MM After At Least One Prior Therapy: Of the 703 MM patients who received study treatment in Studies 1 and 2, 45% were age 65 or over while 12% of patients were age 75 and over. The percentage of patients age 65 or over was not significantly different between the REVLIMID/dexamethasone and placebo/dexamethasone groups. Of the 353 patients who received REVLIMID/dexamethasone, 46% were age 65 and over. In both studies, patients > 65 years of age were more likely than patients ≤ 65 years of age to experience DVT, pulmonary embolism, atrial fibrillation, and renal failure following use of REVLIMID. No differences in efficacy were observed between patients over 65 years of age and younger patients.

Of the 148 patients with del 5q MDS enrolled in the major study, 38% were age 65 and over, while 33% were age 75 and over. Although the overall frequency of adverse events (100%) was the same in patients over 65 years of age as in younger patients, the frequency of serious adverse events was higher in patients over 65 years of age than in younger patients (54% vs. 33%). A greater proportion of patients over 65 years of age discontinued from the clinical studies because of adverse events than the proportion of younger patients (27% vs.16%). No differences in efficacy were observed between patients over 65 years of age and younger patients.

Of the 134 patients with MCL enrolled in the MCL trial, 63% were age 65 and over, while 22% of patients were age 75 and over. The overall frequency of adverse events was similar in patients over 65 years of age and in younger patients (98% vs. 100%). The overall incidence of grade 3 and 4 adverse events was also similar in these 2 patient groups (79% vs. 78%, respectively). The frequency of serious adverse events was higher in patients over 65 years of age than in younger patients (55% vs. 41%). No differences in efficacy were observed between patients over 65 years of age and younger patients.

Since elderly patients are more likely to have decreased renal function, care should be taken in dose selection. Monitor renal function.

8.6 Renal Impairment

Adjust the starting dose of REVLIMID based on the creatinine clearance value and for patients on dialysis [see Dosage and Administration (2.4)].

10 OVERDOSAGE

There is no specific experience in the management of lenalidomide overdose in patients with MM, MDS, or MCL. In dose-ranging studies in healthy subjects, some were exposed to up to 200 mg (administered 100 mg BID) and in single-dose studies, some subjects were exposed to up to 400 mg. Pruritus, urticaria, rash, and elevated liver transaminases were the primary reported AEs. In clinical trials, the dose-limiting toxicity was neutropenia and thrombocytopenia.

11 DESCRIPTION

REVLIMID, a thalidomide analogue, is an immunomodulatory agent with antiangiogenic and antineoplastic properties. The chemical name is 3-(4-amino-1-oxo 1,3-dihydro-2*H*-isoindol-2-yl) piperidine-2,6-dione and it has the following chemical structure:

3-(4-amino-1-oxo 1,3-dihydro-2H-isoindol-2-yl) piperidine-2,6-dione

The empirical formula for lenalidomide is $C_{13}H_{13}N_3O_{3}$, and the gram molecular weight is 259.3.

Lenalidomide is an off-white to pale-yellow solid powder. It is soluble in organic solvent/water mixtures, and buffered aqueous solvents. Lenalidomide is more soluble in organic solvents and low pH solutions. Solubility was significantly lower in less acidic buffers, ranging from about 0.4 to 0.5 mg/ml. Lenalidomide has an asymmetric carbon atom and can exist as the optically active forms S(-) and R(+), and is produced as a racemic mixture with a net optical rotation of zero.

REVLIMID is available in 2.5 mg, 5 mg, 10 mg, 15 mg, 20 mg and 25 mg capsules for oral administration. Each capsule contains lenalidomide as the active ingredient and the following inactive ingredients: lactose anhydrous, microcrystalline cellulose, croscarmellose sodium, and magnesium stearate. The 5 mg and 25 mg capsule shell contains gelatin, titanium dioxide and black ink. The 2.5 mg and 10 mg capsule shell contains gelatin, FD&C blue #2, yellow iron oxide, titanium dioxide and black ink. The 15 mg capsule shell contains gelatin, FD&C blue #2, titanium dioxide and black ink. The 20 mg capsule shell contains gelatin, FD&C blue #2, yellow iron oxide, titanium dioxide and black ink.

12 CLINICAL PHARMACOLOGY

12.1 Mechanism of Action

Lenalidomide is an analogue of thalidomide with immunomodulatory, antiangiogenic, and antineoplastic properties. Cellular activities of lenalidomide are mediated through its target cereblon, a component of a cullin ring E3 ubiquitin ligase enzyme complex. In vitro, in the presence of drug, substrate proteins (including Aiolos, Ikaros, and CK1α) are targeted for ubiquitination and subsequent degradation leading to direct cytotoxic and immunomodulatory effects. Lenalidomide inhibits proliferation and induces apoptosis of certain hematopoietic tumor cells including MM, mantle cell lymphoma, and del (5q) myelodysplastic syndromes *in vitro*. Lenalidomide causes a delay in tumor growth in some *in vivo* nonclinical hematopoietic tumor models including MM. Immunomodulatory properties of lenalidomide include increased number and activation of T cells and natural killer (NK) cells leading to direct and enhanced antibody-dependent cell-mediated cytotoxicity (ADCC) via increased secretion of interleukin-2 and interferon-gamma, increased numbers of NKT cells, and inhibition of pro-inflammatory cytokines (e.g., TNF-α and IL-6) by monocytes. In MM cells, the combination of lenalidomide and dexamethasone synergizes the inhibition of cell proliferation and the induction of apoptosis.

12.2 Pharmacodynamics

Cardiac Electrophysiology

The effect of lenalidomide on the QTc interval was evaluated in 60 healthy male subjects in a thorough QT study. At a dose two times the maximum recommended dose, lenalidomide did not prolong the QTc interval. The largest upper bound of the two-sided 90% CI for the mean differences between lenalidomide and placebo was below 10 ms.

12.3 Pharmacokinetics

Absorption

Lenalidomide is rapidly absorbed following oral administration. Following single and multiple doses of REVLIMID in patients with MM or MDS, the maximum plasma concentrations occurred between 0.5 and 6 hours post-dose. The single and multiple dose pharmacokinetic disposition of lenalidomide is linear with AUC and C_{max} values increasing proportionally with dose. Multiple doses of REVLIMID at the recommended dosage does not result in drug accumulation.

Administration of a single 25 mg dose of REVLIMID with a high-fat meal in healthy subjects reduces the extent of absorption, with an approximate 20% decrease in AUC and 50% decrease in C_{max}. In the trials where the efficacy and safety were established for REVLIMID, the drug was administered without regard to food intake. REVLIMID can be administered with or without food.

The oral absorption rate of lenalidomide in patients with MCL is similar to that observed in patients with MM or MDS.

Distribution

In vitro [14C]-lenalidomide binding to plasma proteins is approximately 30%.

Lenalidomide is present in semen at 2 hours (1379 ng/ejaculate) and 24 hours (35 ng/ejaculate) after the administration of REVLIMID 25 mg daily.

Elimination

The mean half-life of lenalidomide is 3 hours in healthy subjects and 3 to 5 hours in patients with MM, MDS or MCL

Metabolism

Lenalidomide undergoes limited metabolism. Unchanged lenalidomide is the predominant circulating component in humans. Two identified metabolites are 5-hydroxy-lenalidomide and N-acetyl-lenalidomide; each constitutes less than 5% of parent levels in circulation.

Excretion

Elimination is primarily renal. Following a single oral administration of [14C]-lenalidomide 25 mg to healthy subjects, approximately 90% and 4% of the radioactive dose was eliminated within ten days in urine and feces, respectively. Approximately 82% of the radioactive dose was excreted as lenalidomide in the urine within 24 hours. Hydroxy-lenalidomide and N-acetyl-lenalidomide represented 4.6% and 1.8% of the excreted dose, respectively. The renal clearance of lenalidomide exceeds the glomerular filtration rate.

Specific Populations

Renal Impairment: Eight subjects with mild renal impairment (creatinine clearance (CLcr) 50 to 79 mL/min calculated using Cockcroft-Gault), 9 subjects with moderate renal impairment (CLcr 30 to 49 mL/min), 4 subjects with severe renal impairment (CLcr < 30 mL/min), and 6 patients with end stage renal disease (ESRD) requiring dialysis were administered a single 25 mg dose of REVLIMID. Three healthy subjects of similar age with normal renal function (CLcr > 80 mL/min) were also administered a single 25 mg dose of REVLIMID. As CLcr decreased, half-life increased and drug clearance decreased linearly. Patients with moderate and severe impairment had a 3-fold increase in half-life and a 66% to 75% decrease in drug clearance compared to healthy subjects. Patients on hemodialysis (n=6) had an approximate 4.5-fold increase in half-life and a 80% decrease in drug clearance compared to healthy subjects. Approximately 30% of the drug in body was removed during a 4-hour hemodialysis session.

Adjust the starting dose of REVLIMID in patients with renal impairment based on the CLcr value [see Dosage and Administration (2.4)].

Hepatic Impairment: Mild hepatic impairment (defined as total bilirubin > 1 to 1.5 times upper limit normal (ULN) or any aspartate transaminase greater than ULN) did not influence the disposition of lenalidomide. No pharmacokinetic data is available for patients with moderate to severe hepatic impairment.

Other Intrinsic Factors: Age (39 to 85 years), body weight (33 to 135 kg), sex, race, and type of hematological malignancies (MM, MDS or MCL) did not have a clinically relevant effect on lenalidomide clearance in adult patients.

Drug Interactions

Co-administration of a single dose or multiple doses of dexamethasone (40 mg) had no clinically relevant effect on the multiple dose pharmacokinetics of REVLIMID (25 mg).

Co-administration of REVLIMID (25 mg) after multiple doses of a P-gp inhibitor such as quinidine (600 mg twice daily) did not significantly increase the Cmax or AUC of lenalidomide.

Co-administration of the P-gp inhibitor and substrate temsirolimus (25 mg), with REVLIMID (25 mg) did not significantly alter the pharmacokinetics of lenalidomide, temsirolimus, or sirolimus (metabolite of temsirolimus).

In vitro studies demonstrated that REVLIMID is a substrate of P-glycoprotein (P-gp). REVLIMID is not a substrate of human breast cancer resistance protein (BCRP), multidrug resistance protein (MRP) transporters MRP1, MRP2, or MRP3, organic anion transporters (OAT) OAT1 and OAT3, organic anion transporting polypeptide 1B1 (OATP1B1), organic cation transporters (OCT) OCT1 and OCT2, multidrug and toxin extrusion protein (MATE) MATE1, and organic cation transporters novel (OCTN) OCTN1 and OCTN2. Lenalidomide is not an inhibitor of P-gp, bile salt export pump (BSEP), BCRP, MRP2, OAT1, OAT3, OATP1B1, OATP1B3, or OCT2. Lenalidomide does not inhibit or induce CYP450 isoenzymes. Also, lenalidomide does not inhibit bilirubin glucuronidation formation in human liver microsomes with UGT1A1 genotyped as UGT1A1*1/*1, UGT1A1*1/*28, and UGT1A1*28/*28.

13 NONCLINICAL TOXICOLOGY

13.1 Carcinogenesis, Mutagenesis, Impairment of Fertility

Carcinogenicity studies with lenalidomide have not been conducted.

Lenalidomide was not mutagenic in the bacterial reverse mutation assay (Ames test) and did not induce chromosome aberrations in cultured human peripheral blood lymphocytes, or mutations at the thymidine kinase (tk) locus of mouse lymphoma L5178Y cells. Lenalidomide did not increase morphological transformation in Syrian Hamster Embryo assay or induce micronuclei in the polychromatic erythrocytes of the bone marrow of male rats.

A fertility and early embryonic development study in rats, with administration of lenalidomide up to 500 mg/kg (approximately 200 times the human dose of 25 mg, based on body surface area) produced no parental toxicity and no adverse effects on fertility.

14 CLINICAL STUDIES

14.1 Multiple Myeloma

Randomized, Open-Label Clinical Trial in Patients with Newly Diagnosed MM:

A randomized multicenter, open-label, 3-arm trial of 1,623 patients, was conducted to compare the efficacy and safety of REVLIMID and low-dose dexamethasone (Rd) given for 2 different durations of time to that of melphalan, prednisone and thalidomide (MPT) in newly diagnosed MM patients who were not a candidate for stem cell transplant. In the first arm of the study, Rd was given continuously until progressive disease [Arm Rd Continuous]. In the second arm, Rd was given for up to eighteen 28-day cycles [72 weeks, Arm Rd18]). In the third arm, melphalan, prednisone and thalidomide (MPT) was given for a maximum of twelve 42-day cycles (72 weeks). For the purposes of this study, a patient who was < 65 years of age was not a candidate for SCT if the patient refused to undergo SCT therapy or the patient did not have access to SCT due to cost or other reasons. Patients were stratified at randomization by age (\leq 75 versus >75 years), stage (ISS Stages I and II versus Stage III), and country.

Patients in the Rd Continuous and Rd18 arms received REVLIMID 25 mg once daily on Days 1 to 21 of 28-day cycles. Dexamethasone was dosed 40 mg once daily on Days 1, 8, 15, and 22 of each 28-day cycle. For patients over > 75 years old, the starting dose of dexamethasone was 20 mg orally once daily on days 1,8,15, and 22 of repeated 28-day cycles. Initial dose and regimens for Rd Continuous and Rd18 were adjusted according to age and renal function. All patients received prophylactic anticoagulation with the most commonly used being aspirin.

The demographics and disease-related baseline characteristics of the patients were balanced among the 3 arms. In general, study subjects had advanced-stage disease. Of the total study population, the median age was 73 in the 3 arms with 35% of total patients > 75 years of age; 59% had ISS Stage I/II; 41% had ISS stage III; 9% had severe renal impairment (creatinine clearance [CLcr] < 30 mL/min); 23% had moderate renal impairment (CLcr > 30 to 50 mL/min; 44% had mild renal impairment (CLcr > 50 to 80 mL/min). For ECOG Performance Status, 29% were Grade 0, 49% Grade 1, 21% Grade 2, 0.4% ≥ Grade 3.

The primary efficacy endpoint, progression-free survival (PFS), was defined as the time from randomization to the first documentation of disease progression as determined by Independent Response Adjudication Committee (IRAC), based on International Myeloma Working Group [IMWG] criteria or death due to any cause, whichever occurred first during the study until the end of the PFS follow-up phase. For the efficacy analysis of all endpoints, the primary comparison was between Rd Continuous and MPT arms. The efficacy results are summarized in the table below. PFS was significantly longer with Rd Continuous than MPT: HR 0.72 (95% CI: 0.61-0.85 p <0.0001). A lower percentage of subjects in the Rd Continuous arm compared with the MPT arm had PFS events (52% versus 61%, respectively). The improvement in median PFS time in the Rd Continuous arm compared with the MPT arm was 4.3 months. The myeloma response rate was higher with Rd Continuous compared with MPT (75.1% versus 62.3%); with a complete response in 15.1% of Rd Continuous arm patients versus 9.3% in the MPT arm. The median time to first response was 1.8 months in the Rd Continuous arm versus 2.8 months in the MPT arm.

For the interim OS analysis with 03 March 2014 data cutoff, the median follow-up time for all surviving patients is 45.5 months, with 697 death events, representing 78% of prespecified events required for the planned final OS analysis (697/896 of the final OS events). The observed OS HR was 0.75 for Rd Continuous versus MPT (95% CI = 0.62, 0.90).

Table 12: Overview of Efficacy Results – Study MM-020 (Intent-to-treat Population)

	Rd Continuous	Rd18	MPT
	(N = 535)	(N = 541)	(N = 547)
PFS – IRAC (months) ^g			
Number of PFS events	278 (52.0)	348 (64.3)	334 (61.1)
Median ^a PFS time, months (95% CI) ^b	25.5 (20.7, 29.4)	20.7 (19.4, 22.0)	21.2 (19.3, 23.2)
HR [95% CI] ^c ; p-value ^d			
Rd Continuous vs MPT	0.72 (0.61, 0.85);		
	< 0.0001		
Rd Continuous vs Rd18	0.70 (0.60, 0.82)		
Rd18 vs MPT	1.03 (0.89, 1.20)		
Overall Survival (months) ^h			
Number of Death events	208 (38.9)	228 (42.1)	261 (47.7)
Median ^a OS time, months (95% CI) ^b	58.9 (56.0, NE) ^f	56.7 (50.1, NE)	48.5 (44.2, 52.0)
HR [95% CI] ^c			
Rd Continuous vs MPT	0.75 (0.62, 0.90)		
Rd Continuous vs Rd18	0.91 (0.75, 1.09)		
Rd18 vs MPT	0.83 (0.69, 0.99)		
Response Rate ^e – IRAC, n (%) ^g			
CR	81 (15.1)	77 (14.2)	51 (9.3)
VGPR	152 (28.4)	154 (28.5)	103 (18.8)
PR	169 (31.6)	166 (30.7)	187 (34.2)
Overall response: CR, VGPR, or PR	402 (75.1)	397 (73.4)	341 (62.3)

CR = complete response; d = low-dose dexamethasone; HR = hazard ratio; IRAC = Independent Response Adjudication Committee; M = melphalan; NE = not estimable; OS = overall survival; P = prednisone; PFS = progression-free survival; PR = partial response; R = lenalidomide; Rd

Continuous = Rd given until documentation of progressive disease; Rd18 = Rd given for ≤ 18 cycles; T = thalidomide; VGPR = very good partial response; vs

- ^a The median is based on the Kaplan-Meier estimate.
- b The 95% Confidence Interval (CI) about the median.
- ^c Based on Cox proportional hazards model comparing the hazard functions associated with the indicated treatment arms.
- The p-value is based on the unstratified log-rank test of Kaplan-Meier curve differences between the indicated treatment arms.
- e Best assessment of response during the treatment phase of the study
- Including patients with no response assessment data or whose only assessment was "response not evaluable."

 But assessment of response daring the detailed phase of the study

 Including patients with no response assessment data or whose only assessment was "response not evaluable."

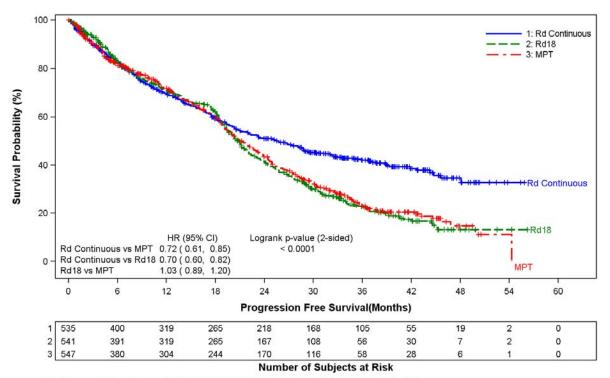
 But assessment of response daring the detailed phase of the study

 Including patients with no response assessment data or whose only assessment was "response not evaluable."

 But assessment of response daring the detailed phase of the study

 Including patients with no response assessment data or whose only assessment was "response not evaluable."
- ^h Data cutoff date = 3 March 2014.

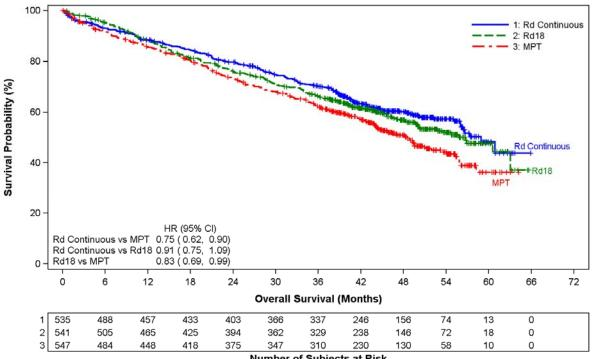
Kaplan-Meier Curves of Progression-free Survival Based on IRAC Assessment (ITT Population) Between Arms Rd Continuous, Rd18 and MPT Cutoff date: 24 May 2013



PFS Events: Rd Continuous=278/535 (52.0%) Rd18=348/541 (64.3%) MPT=334/547 (61.1%)

 $CI = confidence interval; d = low-dose dexamethasone; HR = hazard ratio; IRAC = Independent Response Adjudication Committee; M = melphalan; P = prednisone; R = lenalidomide; Rd Continuous = Rd given until documentation of progressive disease; Rd18 = Rd given for <math>\leq 18$ cycles; T = thalidomide.

Kaplan-Meier Curves of Overall Survival (ITT Population) Between Arms Rd Continuous, Rd18 and MPT Cutoff date: 03 Mar 2014



Number of Subjects at Risk

OS Events: Rd Continuous=208/535 (38.9%) Rd18=228/541 (42.1%) MPT=261/547 (47.7%)

CI = confidence interval; d = low-dose dexamethasone; HR = hazard ratio; M = melphalan; P = prednisone; R = lenalidomide; Rd Continuous = Rd given until documentation of progressive disease; Rd18 = Rd given for ≤18 cycles; T = thalidomide.

Randomized, Placebo-Controlled Clinical Trials - Maintenance Following Auto-HSCT:

Two multicenter, randomized, double-blind, parallel group, placebo-controlled studies were conducted to evaluate the efficacy and safety of REVLIMID maintenance therapy in the treatment of MM patients after auto-HSCT. In Maintenance Study 1, patients between 18 and 70 years of age who had undergone induction therapy followed by auto-HSCT were eligible. Induction therapy must have occurred within 12 months. Within 90-100 days after auto-HSCT, patients with at least a stable disease response were randomized 1:1 to receive either REVLIMID or placebo maintenance. In Maintenance Study 2, patients aged < 65 years at diagnosis who had undergone induction therapy followed by auto-HSCT and had achieved at least a stable disease response at the time of hematologic recovery were eligible. Within 6 months after auto-HSCT, patients were randomized 1:1 to receive either REVLIMID or placebo maintenance. Patients eligible for both trials had to have CLcr ≥30 mL/minute.

In both studies, the REVLIMID maintenance dose was 10 mg once daily on days 1-28 of repeated 28-day cycles, could be increased to 15 mg once daily after 3 months in the absence of dose-limiting toxicity, and treatment was to be continued until disease progression or patient withdrawal for another reason. The dose was reduced, or treatment was temporarily interrupted or stopped, as needed to manage toxicity. A dose increase to 15 mg once daily occurred in 135 patients (58%) in Maintenance Study 1, and in 185 patients (60%) in Maintenance Study 2.

The demographics and disease-related baseline characteristics of the patients were similar across the two studies and reflected a typical MM population after auto-HSCT (see Table 13).

Table 13: Baseline Demographic and Disease-Related Characteristics - Maintenance Studies 1 and 2

	Maintenar	ice Study 1	Maintenar	ice Study 2
	REVLIMID $N = 231$	Placebo N = 229	REVLIMID $N = 307$	Placebo N = 307
Age (years)				
Median	58.0	58.0	57.5	58.1
(Min, max)	(29.0, 71.0)	(39.0, 71.0)	(22.7, 68.3)	(32.3, 67.0)
Sex, n (%)				
Male	121 (52)	129 (56)	169 (55)	181 (59)
Female	110 (48)	100 (44)	138 (45)	126 (41)
ISS Stage at Diagnosis, n (%)				
Stage I or II	120 (52)	131 (57)	232 (76)	250 (81)
Stage I	62 (27)	85 (37)	128 (42)	143 (47)
Stage II	58 (25)	46 (20)	104 (34)	107 (35)
Stage III	39 (17)	35 (15)	66 (21)	46 (15)
Missing	72 (31)	63 (28)	9 (3)	11 (4)
CrCl at Post-auto-HSCT, n (%)				
< 50 mL/min	23 (10)	16 (7)	10 (3)	9 (3)
≥ 50 mL/min	201 (87)	204 (89)	178 (58)	200 (65)
Missing	7 (3)	9 (4)	119 (39)	98 (32)

Data cutoff date = 1 March 2015.

The major efficacy endpoint of both studies was PFS defined from randomization to the date of progression or death, whichever occurred first; the individual studies were not powered for an overall survival endpoint. Both studies were unblinded upon the recommendations of their respective data monitoring committees and after surpassing the respective thresholds for preplanned interim analyses of PFS. After unblinding, patients continued to be followed as before. Patients in the placebo arm of Maintenance Study 1 were allowed to cross over to receive REVLIMID before disease progression (76 patients [33%] crossed over to REVLIMID); patients in Maintenance Study 2 were not recommended to cross over. The efficacy results are summarized in the following table. In both studies, the primary analysis of PFS at unblinding was significantly longer with REVLIMID compared to placebo: Maintenance Study 1 HR 0.38 (95% CI: 0.27-0.54 p <0.001) and Maintenance Study 2 HR 0.50 (95% CI: 0.39-0.64 p <0.001). For both studies, PFS was updated with a cutoff date of 1 March 2015 as shown in the table and the following Kaplan Meier graphs. With longer follow-up (median 72.4 and 86.0 months, respectively), the updated PFS analyses for both studies continue to show a PFS advantage for REVLIMID compared to placebo: Maintenance Study 1 HR 0.38 (95% CI: 0.28-0.50) with median PFS of 68.6 months and Maintenance Study 2 HR 0.53 (95% CI: 0.44-0.64) with median PFS of 46.3 months.

Descriptive analysis of OS data with a cutoff date of 1 February 2016 are provided in Table 14. Median follow-up time was 81.6 and 96.7 months for Maintenance Study 1 and Maintenance Study 2, respectively. Median OS was 111.0 and 84.2 months for REVLIMID and placebo, respectively, for Maintenance Study 1, and 105.9 and 88.1 months, for REVLIMID and placebo, respectively, for Maintenance Study 2.

Table 14: Progression-free Survival and Overall Survival from Randomization in Maintenance Studies 1 and 2 (ITT Post-Auto-HSCT Population)

	Maintenanc	e Study 1	Maintena	nce Study 2
	REVLIMID N = 231	Placebo N = 229	REVLIMID N = 307	Placebo N = 307
PFS at Unblinding				
PFS Events n (%)	46 (20)	98 (43)	103 (34)	160 (52)
Median in months [95% CI]	33.9 [NE, NE]	19.0 [16.2, 25.6]	41.2 [38.3, NE]	23.0 [21.2, 28.0]
Hazard Ratio [95% CI]	0.33 [0.27, (.50 9, 0.64]
Log-rank Test p-value	<0.0	01	<0	.001
PFS at Updated Analysis 1 March 2015 (Studies 1 and 2)				
PFS Events n (%)	97 (42)	116 (51)	191 (62)	248 (81)
Median in months [95% CI]	68.6 [52.8, NE]	22.5 [18.8, 30.0]	46.3 [40.1, 56.6]	23.8 [21.0, 27.3]
Hazard Ratio [95% CI]	0.33 [0.28, 0			.53 4, 0.64]
OS at Updated Analysis 1 Feb 2016 (Studies 1 and 2)				
OS Events n (%)	82 (35)	114 (50)	143 (47)	160 (52)
Median in months [95% CI]	111.0 [101.8, NE]	84.2 [71.0, 102.7]	105.9 [88.8, NE]	88.1 [80.7, 108.4]
Hazard Ratio [95% CI]	0.55 [0.44, (.90 2, 1.13]

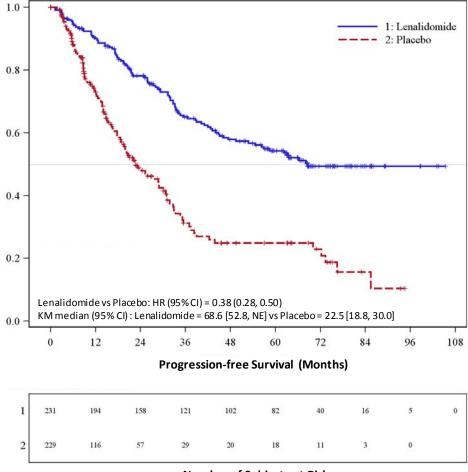
Date of Unblinding in Maintenance Study 1 and 2 = 17 December 2009 and 7 July 2010, respectively

Auto-HSCT = autologous hematopoietic stem cell transplantation; CI = confidence interval;

ITT = intent to treat; NE = not estimable; PFS = progression-free survival
PFS at time of unblinding for Maintenance Study 2 was based on assessment by an Independent Review Committee. All other PFS analyses were based on assessment by investigator.

Note: The median is based on Kaplan-Meier estimate, with 95% CIs about the median overall PFS time. Hazard ratio is based on a proportional hazards model stratified by stratification factors comparing the hazard functions associated with treatment arms (lenalidomide:placebo).

Kaplan-Meier Curves of Progression-free Survival From Randomization (ITT Post-Auto-HSCT Population) in Maintenance Study 1 Between REVLIMID and Placebo Arms (Updated Cutoff Date 1 March 2015)

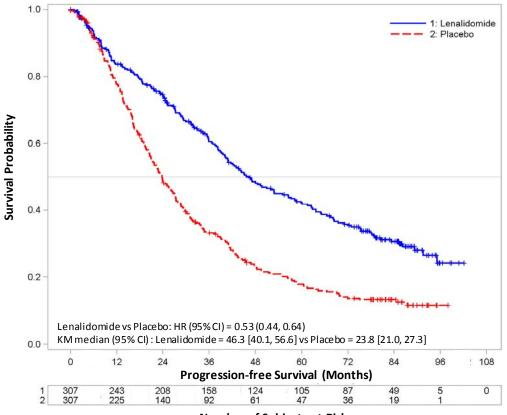


Number of Subjects at Risk

PFS Events: Lenalidomide = 97/231 (42%), Placebo = 116/229 (51%)

Auto-HSCT = autologous hematopoietic stem cell transplantation; CI = confidence interval; HR = hazard ratio; ITT = intent to treat; KM = Kaplan-Meier; PFS = progression-free survival; vs = versus

Kaplan-Meier Curves of Progression-free Survival From Randomization (ITT Post-Auto-HSCT Population) in Maintenance Study 2 Between REVLIMID and Placebo Arms (Updated Cutoff Date 1 March 2015)



Number of Subjects at Risk

PFS Events: Lenalidomide = 191/307 (62%), Placebo = 248/307 (81%)

Auto-HSCT = autologous hematopoietic stem cell transplantation; CI = confidence interval; HR = hazard ratio; ITT = intent to treat; KM = Kaplan-Meier; NE = not estimable; PFS = progression-free survival; vs = versus

Randomized, Open-Label Clinical Studies in Patients with MM After At Least One Prior Therapy

Two randomized studies (Studies 1 and 2) were conducted to evaluate the efficacy and safety of REVLIMID. These multicenter, multinational, double-blind, placebo-controlled studies compared REVLIMID plus oral pulse high-dose dexamethasone therapy to dexamethasone therapy alone in patients with MM who had received at least one prior treatment. These studies enrolled patients with absolute neutrophil counts (ANC) $\geq 1000/\text{mm}^3$, platelet counts $\geq 75,000/\text{mm}^3$, serum creatinine ≤ 2.5 mg/dL, serum SGOT/AST or SGPT/ALT ≤ 3 x upper limit of normal (ULN), and serum direct bilirubin ≤ 2 mg/dL.

In both studies, patients in the REVLIMID/dexamethasone group took 25 mg of REVLIMID orally once daily on Days 1 to 21 and a matching placebo capsule once daily on Days 22 to 28 of each 28-day cycle. Patients in the placebo/dexamethasone group took 1 placebo capsule on Days 1 to 28 of each 28-day cycle. Patients in both treatment groups took 40 mg of dexamethasone orally once daily on Days 1 to 4, 9 to 12, and 17 to 20 of each 28-day cycle for the first 4 cycles of therapy.

The dose of dexamethasone was reduced to 40 mg orally once daily on Days 1 to 4 of each 28-day cycle after the first 4 cycles of therapy. In both studies, treatment was to continue until disease progression.

In both studies, dose adjustments were allowed based on clinical and laboratory findings. Sequential dose reductions to 15 mg daily, 10 mg daily and 5 mg daily were allowed for toxicity [see Dosage and Administration (2.1)].

Table 15 summarizes the baseline patient and disease characteristics in the two studies. In both studies, baseline demographic and disease-related characteristics were comparable between the REVLIMID/dexamethasone and placebo/dexamethasone groups.

Table 15: Baseline Demographic and Disease-Related Characteristics – Studies 1 and 2

	Stu	dy 1	Stud	ly 2
	REVLIMID/Dex N=177	Placebo/Dex N=176	REVLIMID/Dex N=176	Placebo/Dex N=175
Patient Characteristics				
Age (years) Median Min, Max	64 36, 86	62 37, 85	63 33, 84	64 40, 82
Sex Male Female	106 (60%) 71 (40%)	104 (59%) 72 (41%)	104 (59%) 72 (41%)	103 (59%) 72 (41%)
Race/Ethnicity White Other	141(80%) 36 (20%)	148 (84%) 28 (16%)	172 (98%) 4 (2%)	175(100%) 0 (0%)
ECOG Performance Status 0-1	157 (89%)	168 (95%)	150 (85%)	144 (82%)
Disease Characteristics				
Multiple Myeloma Stage (Durie-Salmon) I II III	3% 32% 64%	3% 31% 66%	6% 28% 65%	5% 33% 63%
B2-microglobulin (mg/L) ≤ 2.5 mg/L > 2.5 mg/L	52 (29%) 125 (71%)	51 (29%) 125 (71%)	51 (29%) 125 (71%)	48 (27%) 127 (73%)
Number of Prior Therapies				
1 ≥ 2	38% 62%	38% 62%	32% 68%	33% 67%
Types of Prior Therapies				
Stem Cell Transplantation	62%	61%	55%	54%
Thalidomide	42%	46%	30%	38%
Dexamethasone	81%	71%	66%	69%
Bortezomib	11%	11%	5%	4%
Melphalan	33%	31%	56%	52%
Doxorubicin	55%	51%	56%	57%

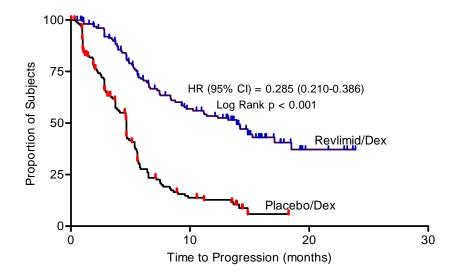
The primary efficacy endpoint in both studies was time to progression (TTP). TTP was defined as the time from randomization to the first occurrence of progressive disease.

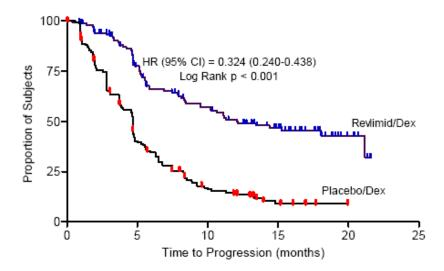
Preplanned interim analyses of both studies showed that the combination of REVLIMID/dexamethasone was significantly superior to dexamethasone alone for TTP. The studies were unblinded to allow patients in the placebo/dexamethasone group to receive treatment with the REVLIMID/dexamethasone combination. For both studies, the extended follow-up survival data with crossovers were analyzed. In study 1, the median survival time was 39.4 months (95%CI: 32.9, 47.4) in REVLIMID/dexamethasone group and 31.6 months (95%CI: 24.1, 40.9) in placebo/dexamethasone group, with a hazard ratio of 0.79 (95% CI: 0.61-1.03). In study 2, the median survival time was 37.5 months (95%CI: 29.9, 46.6) in REVLIMID/dexamethasone group and 30.8 months (95%CI: 23.5, 40.3) in placebo/dexamethasone group, with a hazard ratio of 0.86 (95% CI: 0.65-1.14).

Table 16: TTP Results in Study 1 and Study 2

	Study	1	Stu	ıdy 2
	REVLIMID/Dex N=177	Placebo/Dex N=176	REVLIMID/Dex N=176	Placebo/Dex N=175
ТТР				
Events n (%)	73 (41)	120 (68)	68 (39)	130 (74)
Median TTP in months [95% CI]	13.9 [9.5, 18.5]	4.7 [3.7, 4.9]	12.1 [9.5, NE]	4.7 [3.8, 4.8]
Hazard Ratio [95% CI]	0.285 [0.210, 0.			.324 0, 0.438]
Log-rank Test p-value 3	<0.00	1	<(0.001
Response				
Complete Response (CR) n (%)	23 (13)	1 (1)	27 (15)	7 (4)
Partial Response (RR/PR) n (%)	84 (48)	33 (19)	77 (44)	34 (19)
Overall Response n (%)	107 (61)	34 (19)	104 (59)	41 (23)
p-value	< 0.00	1	<(0.001
Odds Ratio [95% CI]	6.38 [3.95, 10			l.72 3, 7.49]

Kaplan-Meier Estimate of Time to Progression — Study 1





14.2 Myelodysplastic Syndromes (MDS) with a Deletion 5q Cytogenetic Abnormality

The efficacy and safety of REVLIMID were evaluated in patients with transfusion-dependent anemia in low- or intermediate-1- risk MDS with a 5q (q31-33) cytogenetic abnormality in isolation or with additional cytogenetic abnormalities, at a dose of 10 mg once daily or 10 mg once daily for 21 days every 28 days in an open-label, single-arm, multi-center study. The major study was not designed nor powered to prospectively compare the efficacy of the 2 dosing regimens. Sequential dose reductions to 5 mg daily and 5 mg every other day, as well as dose delays, were allowed for toxicity [Dosage and Administration (2.2)].

This major study enrolled 148 patients who had RBC transfusion dependent anemia. RBC transfusion dependence was defined as having received ≥ 2 units of RBCs within 8 weeks prior to study treatment. The study enrolled patients with absolute neutrophil counts (ANC) $\geq 500/\text{mm}^3$, platelet counts $\geq 50,000/\text{mm}^3$, serum creatinine ≤ 2.5 mg/dL, serum SGOT/AST or SGPT/ALT ≤ 3 x upper limit of normal (ULN), and serum direct bilirubin ≤ 2 mg/dL. Granulocyte colony-stimulating factor was permitted for patients who developed neutropenia or fever in association with neutropenia. Baseline patient and disease-related characteristics are summarized in Table 17

Table 17: Baseline Demographic and Disease-Related Characteristics in the MDS Study

		Overall
		(N=148)
Age (years)		
Median		71.0
Min, Max		37.0, 95.0
Gender	n	(%)
Male	51	(34.5)
Female	97	(65.5)
Race	n	(%)
White	143	(96.6)
Other	5	(3.4)
Duration of MDS (years)		
Median		2.5
Min, Max		0.1, 20.7
Del 5 (q31-33) Cytogenetic Abnormality	n	(%)
Yes	148	(100.0)
Other cytogenetic abnormalities	37	(25.2)
IPSS Score [a]	n	(%)
Low (0)	55	(37.2)
Intermediate-1 (0.5-1.0)	65	(43.9)
Intermediate-2 (1.5-2.0)	6	(4.1)
High (≥2.5)	2	(1.4)
Missing	20	(13.5)
FAB Classification [b] from central review	n	(%)
RA	77	(52.0)
RARS	16	(10.8)
RAEB	30	(20.3)
CMML	3	(2.0)

[[]a] IPSS Risk Category: Low (combined score = 0), Intermediate-1 (combined score = 0.5 to 1.0), Intermediate-2 (combined score = 1.5 to 2.0), High (combined score ≥ 2.5); Combined score = (Marrow blast score + Karyotype score + Cytopenia score)

The frequency of RBC transfusion independence was assessed using criteria modified from the International Working Group (IWG) response criteria for MDS. RBC transfusion independence was defined as the absence of any RBC transfusion during any consecutive "rolling" 56 days (8 weeks) during the treatment period.

[[]b] French-American-British (FAB) classification of MDS.

Transfusion independence was seen in 99/148 (67%) patients (95% CI [59, 74]). The median duration from the date when RBC transfusion independence was first declared (i.e., the last day of the 56-day RBC transfusion-free period) to the date when an additional transfusion was received after the 56-day transfusion-free period among the 99 responders was 44 weeks (range of 0 to >67 weeks). Ninety percent of patients who achieved a transfusion benefit did so by completion of three months in the study.

RBC transfusion independence rates were unaffected by age or gender.

The dose of REVLIMID was reduced or interrupted at least once due to an adverse event in 118 (79.7%) of the 148 patients; the median time to the first dose reduction or interruption was 21 days (mean, 35.1 days; range, 2-253 days), and the median duration of the first dose interruption was 22 days (mean, 28.5 days; range, 2-265 days). A second dose reduction or interruption due to adverse events was required in 50 (33.8%) of the 148 patients. The median interval between the first and second dose reduction or interruption was 51 days (mean, 59.7 days; range, 15-205 days) and the median duration of the second dose interruption was 21 days (mean, 26 days; range, 2-148 days).

14.3 Mantle Cell Lymphoma

A multicenter, single-arm, open-label trial of single-agent lenalidomide was conducted to evaluate the safety and efficacy of lenalidomide in patients with mantle cell lymphoma who have relapsed after or were refractory to bortezomib or a bortezomib-containing regimen. Patients with a creatinine clearance \geq 60 mL/min were given lenalidomide at a dose of 25 mg once daily for 21 days every 28 days. Patients with a creatinine clearance \geq 30 mL/min and <60 mL/min were given lenalidomide at a dose of 10 mg once daily for 21 days every 28 days. Treatment was continued until disease progression, unacceptable toxicity, or withdrawal of consent.

The trial included patients who were at least 18 years of age with biopsy-proven MCL with measurable disease by CT scan. Patients were required to have received prior treatment with an anthracycline or mitoxantrone, cyclophosphamide, rituximab, and bortezomib, alone or in combination. Patients were required to have documented refractory disease (defined as without any response of PR or better during treatment with bortezomib or a bortezomib-containing regimen), or relapsed disease (defined as progression within one year after treatment with bortezomib or a bortezomib-containing regimen). At enrollment patients were to have an absolute neutrophil counts (ANC) \geq 1500/ mm³, platelet counts \geq 60,000/mm³, serum SGOT/AST or SGPT/ALT \leq 3x upper limit of normal (ULN) unless there was documented evidence of liver involvement by lymphoma, serum total bilirubin \leq 1.5 x ULN except in cases of Gilbert's syndrome or documented liver involvement by lymphoma, and calculated creatinine clearance (Cockcroft-Gault formula) >30 mL/min.

The median age was 67 years (43-83), 81% were male and 96% were Caucasian. The table below summarizes the baseline disease-related characteristics and prior anti-lymphoma therapy in the Mantle Cell Lymphoma trial.

Table 18: Baseline Disease-related Characteristics and Prior Anti -Lymphoma Therapy in Mantle Cell Lymphoma Trial

Baseline Disease Characteristics and Prior Anti -	Total Patients
Lymphoma Treatment	(N=134)
ECOG Performance Status ^a n (%)	
0	43 (32)
1	73 (54)
2 3	17 (13)
3	1 (<1)
Advanced MCL Stage, n (%)	
III	27 (20)
IV	97 (72)
High or Intermediate MIPI Score b, n (%)	90 (67)
High Tumor Burden ^c , n (%)	77 (57)
Bulky Disease ^d , n (%)	44 (33)
Extranodal Disease, n (%)	101 (75)
Number of Prior Systemic Anti-Lymphoma	
Therapies, n (%)	
Median (range)	4 (2, 10)
1	0 (0)
2	29 (22)
3	34 (25)
≥ 4	71 (53)
Number of Subjects Who Received Prior Regimen	
Containing, n (%):	
Anthracycline/mitoxantrone	133 (99)
Cyclophosphamide	133 (99)
Rituximab	134 (100)
Bortezomib	134 (100)
Refractory to Prior Bortezomib, n (%)	81 (60)
Refractory to Last Prior Therapy, n (%)	74 (55)
Prior Autologous Bone Marrow or Stem Cell	39 (29)
Transplant, n (%)	

a) ECOG = Eastern Cooperative Oncology Group

The efficacy endpoints in the MCL trial were overall response rate (ORR) and duration of response (DOR). Response was determined based on review of radiographic scans by an independent review committee according to a modified version of the International Workshop Lymphoma Response Criteria (Cheson, 1999). The DOR is defined as the time from the initial response (at least PR) to documented disease progression. The efficacy results for the MCL population were based on all evaluable patients who received at least one dose of study drug and are presented in Table 19. The median time to response was 2.2 months (range 1.8 to 13 months).

b) MIPI = MCL International Prognostic Index

c) High tumor burden is defined as at least one lesion that is ≥5 cm in diameter or 3 lesions that are ≥3 cm in diameter

d) Bulky disease is defined as at least one lesion that is ≥7cm in the longest diameter

Table 19: Response Outcomes in the Pivotal Mantle Cell Lymphoma Trial

Response Analyses (N = 133)	N (%)	95% CI
Overall Response Rate (IWRC) (CR + CRu +PR)	34 (26)	(18.4, 33.9)
Complete Response (CR + CRu)	9 (7)	(3.1, 12.5)
CR	1 (1)	
CRu	8 (6)	
Partial Response (PR)	25 (19)	
Duration of Response (months)	Median	95% CI
Duration of Overall Response $(CR + CRu + PR)$ $(N = 34)$	16.6	(7.7, 26.7)

15 REFERENCES

OSHA Hazardous Drugs. OSHA [Accessed on 29 January 2013, from http://www.osha.gov/SLTC/hazardousdrugs/index.html]

16 HOW SUPPLIED/STORAGE AND HANDLING

16.1 How Supplied

White and blue-green opaque hard capsules imprinted "REV" on one half and "2.5 mg" on the other half in black ink:

2.5 mg bottles of 28 (NDC 59572-402-28)

2.5 mg bottles of 100 (NDC 59572-402-00)

White opaque capsules imprinted "REV" on one half and "5 mg" on the other half in black ink:

5 mg bottles of 28 (NDC 59572-405-28)

5 mg bottles of 100 (NDC 59572-405-00)

Blue/green and pale yellow opaque capsules imprinted "REV" on one half and "10 mg" on the other half in black ink:

10 mg bottles of 28 (NDC 59572-410-28)

10 mg bottles of 100 (NDC 59572-410-00)

Powder blue and white opaque capsules imprinted "REV" on one half and "15 mg" on the other half in black ink:

15 mg bottles of 21 (NDC 59572-415-21)

15 mg bottles of 100 (NDC 59572-415-00)

 $Powder\ blue\ and\ blue\ green\ opaque\ hard\ capsules\ imprinted\ "REV"\ on\ one\ half\ and\ "20\ mg"\ on\ the\ other\ half\ in\ black\ ink.$

20 mg bottles of 21 (NDC 59572-420-21)

20 mg bottles of 100 (NDC 59572-420-00)

White opaque capsules imprinted "REV" on one half and "25 mg" on the other half in black ink:

25 mg bottles of 21 (NDC 59572-425-21)

25 mg bottles of 100 (NDC 59572-425-00)

16.2 Storage

Store at 20°C - 25°C (68°F - 77°F); excursions permitted to 15°C - 30°C (59°F - 86°F) [See USP Controlled Room Temperature].

16.3 Handling and Disposal

Care should be exercised in the handling of REVLIMID. REVLIMID capsules should not be opened or broken. If powder from

REVLIMID contacts the skin, wash the skin immediately and thoroughly with soap and water. If REVLIMID contacts the mucous membranes, flush thoroughly with water.

Procedures for the proper handling and disposal of anticancer drugs should be considered. Several guidelines on the subject have been published. ¹

Dispense no more than a 28-day supply.

17 PATIENT COUNSELING INFORMATION

Advise the patient to read the FDA-approved Patient labeling (Medication Guide)

Embryo-Fetal Toxicity

Advise patients that REVLIMID is contraindicated in pregnancy [see Boxed Warning and Contraindications (4.1)]. REVLIMID is a thalidomide analog and can cause serious birth defects or death to a developing baby [see Warnings and Precautions (5.1) and Use in Specific Populations (8.1)].

- Advise females of reproductive potential that they must avoid pregnancy while taking REVLIMID and for at least 4 weeks after completing therapy.
- Initiate REVLIMID treatment in females of reproductive potential only following a negative pregnancy test.
- Advise females of reproductive potential of the importance of monthly pregnancy tests and the need to use 2 different forms of contraception including at least 1 highly effective form, simultaneously during REVLIMID therapy, during dose interruption and for 4 weeks after she has completely finished taking REVLIMID. Highly effective forms of contraception other than tubal ligation include IUD and hormonal (birth control pills, injections, patch or implants) and a partner's vasectomy. Additional effective contraceptive methods include latex or synthetic condom, diaphragm and cervical cap.
- Instruct patient to immediately stop taking REVLIMID and contact her healthcare provider if she becomes pregnant while taking this drug, if she misses her menstrual period, or experiences unusual menstrual bleeding, if she stops taking birth control, or if she thinks FOR ANY REASON that she may be pregnant.
- Advise patient that if her healthcare provider is not available, she should call Celgene Customer Care Center at 1-888-423-5436 [see Warnings and Precautions (5.1) and Use in Specific Populations (8.3)].
- Advise males to always use a latex or synthetic condom during any sexual contact with females of reproductive potential while taking REVLIMID and for up to 4
 weeks after discontinuing REVLIMID, even if they have undergone a successful vasectomy.
- Advise male patients taking REVLIMID that they must not donate sperm [see Warnings and Precautions (5.1) and Use in Specific Populations (8.3)].
- All patients must be instructed to not donate blood while taking REVLIMID, during dose interruptions and for 4 weeks following discontinuation of REVLIMID [see Warnings and Precautions (5.1)].

REVLIMID REMS program

Because of the risk of embryo-fetal toxicity, REVLIMID is only available through a restricted program called the REVLIMID REMS program [see Warnings and Precautions (5.2)].

- Patients must sign a Patient-Physician agreement form and comply with the requirements to receive REVLIMID. In particular, females of reproductive potential must comply with the pregnancy testing, contraception requirements and participate in monthly telephone surveys. Males must comply with the contraception requirements [see Use in Specific Populations (8.3)].
- REVLIMID is available only from pharmacies that are certified in REVLIMID REMS program. Provide patients with the telephone number and website for information on how to obtain the product.

Pregnancy Exposure Registry

Inform females there is a Pregnancy Exposure Registry that monitors pregnancy outcomes in females exposed to REVLIMID during pregnancy and that they can contact the Pregnancy Exposure Registry by calling 1-888-423-5436 [see Use in Specific Populations (8.1)].

Hematologic Toxicity

Inform patients that REVLIMID is associated with significant neutropenia and thrombocytopenia [see Boxed Warnings and Warnings and Precautions (5.3)].

Venous and Arterial Thromboembolism

Inform patients of the risk of thrombosis including DVT, PE, MI, and stroke and to report immediately any signs and symptoms suggestive of these events for evaluation [see Boxed Warnings and Warning and Precautions (5.4)].

Increased Mortality in Patients with CLL

Inform patients that REVLIMID had increased mortality in patients with CLL and serious adverse cardiovascular reactions, including atrial fibrillation, myocardial infarction, and cardiac failure [see Warning and Precautions (5.5)].

Second Primary Malignancies

Inform patients of the potential risk of developing second primary malignancies during treatment with REVLIMID [see Warnings and Precautions (5.6)].

Hepatotoxicity

Inform patients of the risk of hepatotoxicity, including hepatic failure and death, and to report any signs and symptoms associated with this event to their healthcare provider for evaluation [see Warnings and Precautions (5.7)].

Allergic Reactions

Inform patients of the potential for allergic reactions including hypersensitivity, angioedema, Stevens-Johnson Syndrome, or toxic epidermal necrolysis if they had such a reaction to THALOMID and report symptoms associated with these events to their healthcare provider for evaluation [see Warnings and Precautions (5.8)].

Tumor Lysis Syndrome

Inform patients of the potential risk of tumor lysis syndrome and to report any signs and symptoms associated with this event to their healthcare provider for evaluation [see Warnings and Precautions (5.9)].

Tumor Flare Reaction

Inform patients of the potential risk of tumor flare reaction and to report any signs and symptoms associated with this event to their healthcare provider for evaluation [see Warnings and Precautions (5.10)].

Dosing Instructions

Inform patients how to take REVLIMID [see Dosage and Administration (2)]

- REVLIMID should be taken once daily at about the same time each day,
- REVLIMID may be taken either with or without food.

- The capsules should not be opened, broken, or chewed. REVLIMID should be swallowed whole with water.
- Instruct patients that if they miss a dose of REVLIMID, they may still take it up to 12 hours after the time they would normally take it. If more than 12 hours have elapsed, they should be instructed to skip the dose for that day. The next day, they should take REVLIMID at the usual time. Warn patients to not take 2 doses to make up for the one that they missed.

Manufactured for: Celgene Corporation Summit, NJ 07901

REVLIMID[®], REVLIMID REMS[®] and THALOMID[®] are registered trademarks of Celgene Corporation.

Pat. www.celgene.com/therapies

©2005-2017 Celgene Corporation, All Rights Reserved.

 $RevPlyPI.021/MG.021 \quad 02/17$

MEDICATION GUIDE

REVLIMID® (rev-li-mid) (lenalidomide) capsules

What is the most important information I should know about REVLIMID?

Before you begin taking REVLIMID, you must read and agree to all of the instructions in the REVLIMID REMS® program. Before prescribing REVLIMID, your healthcare provider will explain the REVLIMID REMS program to you and have you sign the Patient-Physician Agreement Form. REVLIMID may cause serious side effects including:

Possible birth defects (deformed babies) or death of an unborn baby. Females who are
pregnant or who plan to become pregnant must not take REVLIMID.

REVLIMID is similar to the medicine thalidomide (THALOMID[®]). We know thalidomide can cause severe life-threatening birth defects. REVLIMID has not been tested in pregnant females. REVLIMID has harmed unborn animals in animal testing.

Females must not get pregnant:

- For at least 4 weeks before starting REVLIMID
- While taking REVLIMID
- o During any breaks (interruptions) in your treatment with REVLIMID
- For at least 4 weeks after stopping REVLIMID

Females who can become pregnant:

- Will have pregnancy tests weekly for 4 weeks, then every 4 weeks if your menstrual cycle is regular, or every 2 weeks if your menstrual cycle is irregular.
- If you miss your period or have unusual bleeding, you will need to have a pregnancy test and receive counseling.
- Must agree to use two acceptable forms of birth control at the same time, for at least 4 weeks before, while taking, during any breaks (interruptions) in your treatment, and for at least 4 weeks after stopping REVLIMID.
- Talk with your healthcare provider to find out about options for acceptable forms of birth control that you may use to prevent pregnancy before, during, and after treatment with REVLIMID.
- o If you had unprotected sex or if you think your birth control has failed, stop taking REVLIMID immediately and call your healthcare provider right away.

If you become pregnant while taking REVLIMID, stop taking it right away and call your healthcare provider. If your healthcare provider is not available, you can call Celgene Customer Care Center at 1-888-423-5436. Healthcare providers and patients should report all cases of pregnancy to:

- FDA MedWatch at 1-800-FDA-1088, and
- Celgene Corporation at 1-888-423-5436

There is a pregnancy exposure registry that monitors the outcomes of females who take REVLIMID during pregnancy, or if their male partner takes REVLIMID and they are exposed during pregnancy. You can enroll in this registry by calling Celgene Corporation at the phone number listed above.

REVLIMID can pass into human semen:

- Males, including those who have had a vasectomy, must always use a latex or synthetic condom during any sexual contact with a pregnant female or a female that can become pregnant while taking REVLIMID, during any breaks (interruptions) in your treatment with REVLIMID, and for up to 4 weeks after stopping REVLIMID.
- Do not have unprotected sexual contact with a female who is or could become pregnant. Tell your healthcare provider if you do have unprotected sexual contact with a female who is or could become pregnant.
- o Do not donate sperm while taking REVLIMID, during any breaks (interruptions) in your treatment, and for 4 weeks after stopping REVLIMID. If a female becomes pregnant with your sperm, the

baby may be exposed to REVLIMID and may be born with birth defects.

Men, if your female partner becomes pregnant, you should call your healthcare provider right away.

- Low white blood cells (neutropenia) and low platelets (thrombocytopenia). REVLIMID causes
 low white blood cells and low platelets in most people. You may need a blood transfusion or certain
 medicines if your blood counts drop too low. Your healthcare provider should check your blood counts
 often especially during the first several months of treatment with REVLIMID, and then at least
 monthly. Tell your healthcare provider if you develop any bleeding or bruising, during treatment with
 REVLIMID.
- **Blood clots.** Blood clots in the arteries, veins, and lungs happen more often in people who take REVLIMID. This risk is even higher for people with multiple myeloma who take the medicine dexamethasone with REVLIMID. Heart attacks and strokes also happen more often in people who take REVLIMID with dexamethasone. To reduce this increased risk, most people who take REVLIMID will also take a blood thinner medicine.

Before taking REVLIMID, tell your healthcare provider:

- o If you have had a blood clot in the past
- o If you have high blood pressure, smoke, or if you have been told you have a high level of fat in your blood (hyperlipidemia)
- About all the medicines you take. Certain other medicines can also increase your risk for blood clots

Call your healthcare provider or get medical help right away if you get any of the following during treatment with REVLIMID:

- Signs or symptoms of a blood clot in the lung, arm, or leg may include: shortness of breath, chest pain, or arm or leg swelling
- Signs or symptoms of a heart attack may include: chest pain that may spread to the arms, neck, jaw, back, or stomach area (abdomen), feeling sweaty, shortness of breath, feeling sick or vomiting
- Signs or symptoms of stroke may include: sudden numbness or weakness, especially on one side of the body, severe headache or confusion, or problems with vision, speech, or balance

What is REVLIMID?

REVLIMID is a prescription medicine, used to treat people with:

- multiple myeloma (MM)
 - o in combination with the medicine dexamethasone, or
 - o as maintenance treatment after autologous hematopoietic stem cell transplantation (a type of stem cell transplant that uses your own stem cells)
- a condition called myelodysplastic syndromes (MDS). REVLIMID is for the type of MDS with a
 chromosome problem where part of chromosome 5 is missing. This type of MDS is known as deletion
 5q MDS. People with this type of MDS may have low red blood cell counts that require treatment with
 blood transfusions.
- mantle cell lymphoma (MCL) when the disease comes back or becomes worse after treatment with two prior medicines, one of which included bortezomib. MCL is a cancer of a type of white blood cell called lymphocytes that are in the lymph nodes.

REVLIMID should not be used to treat people who have chronic lymphocytic leukemia (CLL) unless they are participants in a controlled clinical trial.

It is not known if REVLIMID is safe and effective in children.

Who should not take REVLIMID?

Do not take REVLIMID if you:

- are pregnant, plan to become pregnant, or become pregnant during treatment with REVLIMID. See "What is the most important information I should know about REVLIMID?"
- are allergic to lenalidomide or any of the ingredients in REVLIMID. See the end of this Medication Guide for a complete list of ingredients in REVLIMID.

What should I tell my healthcare provider before taking REVLIMID?

Before you take REVLIMID, tell your healthcare provider about all of your medical conditions, including if you:

- have liver problems
- have kidney problems or receive kidney dialysis treatment
- have thyroid problems
- are lactose intolerant. REVLIMID contains lactose.
- are breastfeeding. Do not breastfeed during treatment with REVLIMID. It is not known if REVLIMID passes into your breast milk and can harm your baby.

Tell your healthcare provider about all the medicines you take, including prescription and over-thecounter medicines, vitamins, and herbal supplements. REVLIMID and other medicines may affect each other, causing serious side effects. Talk with your healthcare provider before taking any new medicines. Know the medicines you take. Keep a list of them to show your healthcare provider and pharmacist.

How should I take REVLIMID?

- Take REVLIMID exactly as prescribed and follow all the instructions of the REVLIMID REMS program
- Swallow REVLIMID capsules whole with water 1 time a day. Do not open, break, or chew your capsules.
- **REVLIMID** may be taken with or without food.
- Take REVLIMID at about the same time each day.
- Do not open or break REVLIMID capsules or handle them any more than needed.
 - If powder from the REVLIMID capsule comes in contact with your skin, wash the skin right away with soap and water.
 - If powder from the REVLIMID capsule comes in contact with the inside of your eyes, nose, or mouth, flush well with water.
- If you miss a dose of REVLIMID and it has been less than 12 hours since your regular time, take it as soon as you remember. If it has been more than 12 hours, just skip your missed dose. Do not take 2 doses at the same time.
- If you take too much REVLIMID, call your healthcare provider right away.

What should I avoid while taking REVLIMID?

- See "What is the most important information I should know about REVLIMID?"
- Females: Do not get pregnant and do not breastfeed while taking REVLIMID.
- Males: Do not donate sperm.
- Do not share REVLIMID with other people. It may cause birth defects and other serious problems.
- Do not donate blood while you take REVLIMID, during any breaks (interruptions) in your treatment. and for 4 weeks after stopping REVLIMID. If someone who is pregnant gets your donated blood, her baby may be exposed to REVLIMID and may be born with birth defects.

What are the possible side effects of REVLIMID?

REVLIMID can cause serious side effects, including:

- See "What is the most important information I should know about REVLIMID?"
- Increased risk of death in people who have chronic lymphocytic leukemia (CLL). People with CLL who take REVLIMID have an increased risk of death compared with people who take the medicine chlorambucil. REVLIMID may cause you to have serious heart problems that can lead to death, including atrial fibrillation, heart attack, or heart failure. You should not take REVLIMID if you have CLL unless you are participating in a controlled clinical trial.
- Risk of new cancers (malignancies). An increase in new (second) cancers has happened in patients who received REVLIMID and melphalan, or a blood stem cell transplant, including certain blood cancers, such as acute myelogenous leukemia (AML), and myelodysplastic syndrome (MDS) and certain other types of cancers of the skin and other organs. Talk with your healthcare provider about your risk of developing new cancers if you take REVLIMID. Your healthcare provider will check you for new cancers during your treatment with REVLIMID.
- Severe liver problems, including liver failure and death. Your healthcare provider should do blood tests to check your liver function during your treatment with REVLIMID. Tell your healthcare provider right away if you develop any of the following symptoms of liver problems:
 - o yellowing of your skin or the white part of o pain on the upper right side of your stomach your eyes (jaundice)
 - area (abdomen)

- o dark or brown (tea-colored) urine
- bleeding or bruising more easily than normal
- feeling very tired
- Serious allergic reactions and serious skin reactions can happen with REVLIMID and may cause death. Call your healthcare provider right away if you develop any of these signs or symptoms of a serious allergic reaction or serious skin reaction during treatment with REVLIMID:
 - swelling of your face, eyes, lips, tongue, throat
- o skin rash, hives, or peeling of your skin
- o blisters

- trouble swallowing
- o trouble breathing
- Tumor lysis syndrome (TLS). TLS is caused by the fast breakdown of cancer cells. TLS can cause kidney failure and the need for dialysis treatment, abnormal heart rhythm, seizure and sometimes death. Your healthcare provider may do blood tests to check you for TLS.
- Worsening of your tumor (tumor flare reaction). Tell your healthcare provider if you get any of
 these symptoms of tumor flare reaction while taking REVLIMID: tender swollen lymph nodes, low
 grade fever, pain, or rash.

Your healthcare provider may tell you to decrease your dose, temporarily stop or permanently stop taking REVLIMID if you develop certain serious side effects during treatment with REVLIMID.

• Thyroid problems. Your healthcare provider may check your thyroid function before you start taking REVLIMID and during treatment with REVLIMID.

The most common side effects of REVLIMID include:

diarrhea

constipation

rash

tiredness

nausea

fever

itching

swelling of the limbs and skin

cough

These are not all the possible side effects of REVLIMID.

Call your doctor for medical advice about side effects. You may report side effects to the FDA at 1-800-FDA-1088.

How should I store REVLIMID?

- Store REVLIMID at room temperature between 68°F to 77°F (20°C to 25°C).
- Return any unused REVLIMID to Celgene or your healthcare provider.

General information about the safe and effective use of REVLIMID

Keep REVLIMID and all medicines out of the reach of children.

Medicines are sometimes prescribed for purposes other than those listed in a Medication Guide. Do not take REVLIMID for conditions for which it was not prescribed. Do not give REVLIMID to other people, even if they have the same symptoms you have. It may harm them and may cause birth defects. If you would like more information, talk with your healthcare provider. You can ask your healthcare provider or pharmacist for information about REVLIMID that is written for health professionals.

What are the ingredients in REVLIMID?

Active ingredient: lenalidomide

Inactive ingredients: lactose anhydrous, microcrystalline cellulose, croscarmellose sodium, and magnesium stearate.

The 5 mg and 25 mg capsule shell contains gelatin, titanium dioxide and black ink.

The 2.5 and 10 mg capsule shell contains gelatin, FD&C blue #2, yellow iron oxide, titanium dioxide and black ink.

The 15 mg capsule shell contains gelatin, FD&C blue #2, titanium dioxide and black ink.

The 20 mg capsule shell contains gelatin, FD&C blue #2, yellow iron oxide, titanium dioxide and black ink. Manufactured for: Celgene Corporation, Summit, NJ 07901

REVLIMID®, REVLIMID REMS®, and THALOMID® are registered trademarks of Celgene Corporation.

Pat. http://www.celgene.com/therapies © 2005-2017 Celgene Corporation All rights reserved. REVPlyMG.021 02/2017

For more information, call 1-888-423-5436 or go to www.CelgeneRiskManagement.com.

This Medication Guide has been approved by the U.S. Food and Drug Administration.

Revised: February 2017